Solicitors Permit Application Guide

To complete an application for a Permit or Permit Renewal, you must complete all steps:

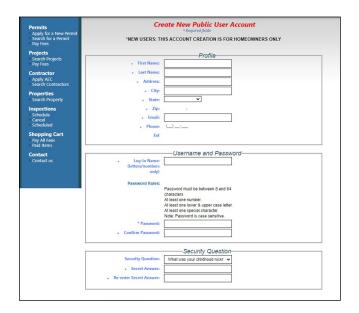
- 1. Fill out an Application form: available online at https://www.rocklin.ca.us/peddler-solicitor-vendor-permit
- 2. Please include the following to upload with your application:
 - Current Business License or a statement setting forth the facts supporting a claim that the applicant's proposed soliciting does not require a business license
 - Recognized Government-Issued Photographic ID
- 3. Start an application through our online eTRAKiT portal
- 4. Upload the Application form and attachments to the portal
- Complete all remaining steps on the eTRAKiT portal

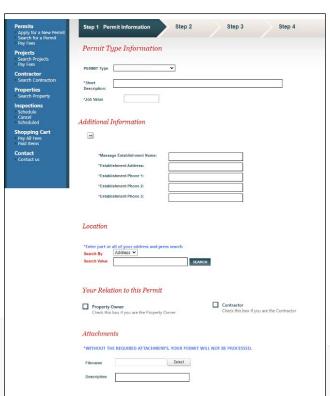
Step-By Step eTRAKiT Tutorial

- Download the appropriate application: https://www.rocklin.ca.us/get-permit
- 2. Complete all fields in the application
- 3. Photograph/scan all necessary items
- 4. Set up a Public User Account on eTRAKiT: https://etrakit.rocklin.ca.us
- 5. Once logged in to your eTRAKiT account, select **Apply / New Permit**
- 6. Under **Permit Type**, select the type of permit

you are applying for

- 7. Under **Short Description**, please add a description of your permit
- 8. Under Job Value, type \$0
- Under Additional Information please complete all fields
- 10. Under **Location**, find your business address using the search functions
- Under Your Relation to this Permit, check both Property Owner and Contractor
- Under Attachments, upload your completed Permit Application form and all scanned additional items (from Step 3)
- 13. Click Next Step

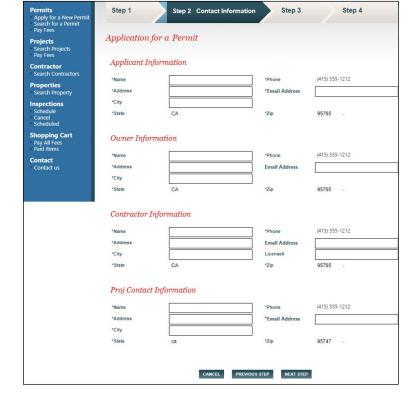






Permit Application Guide

- 14. For this step, all information here should be identical, since you are considered both the Owner and Contractor:
 - Applicant Information
 - Owner Information
 - Contractor Information
 - Project Contact Information
- 15. Click Next Step



- 16. Click the **Pay Now** button to process the application fee
- 17. You will receive a confirmation email and the Police Records Department will begin renewing your application



