


CITY OF ROCKLIN FEE SCHEDULE

Effective December 1, 2018





CITY OF ROCKLIN

CITY SERVICES FEE SCHEDULE

TABLE OF CONTENTS

**Note: The fee schedules listed are broken out by Division to include all fees collected by that division.

ADMINISTRATIVE SERVICES	
Administration and Finance Services Fees	1
COMMUNITY DEVELOPMENT DEPARTMENT - BUILDING DIVISION	7
Building Services Fees	
Community Park Fee	
Northwest Rocklin Community Park Fee	
Construction Tax	
Public Facilities Impact Fee	
Traffic Fee	
Whitney Interchange Fee	
JPA FEES	
DC Watershed Drainage Fee	13
Highway 65 Interchange Improvement Fee	15
Placer County Capital Facilities Impact Fee	21
SPRTA Fee (South Placer Regional Transportation Improvement Program Traffic Fee)	22
COMMUNITY DEVELOPMENT DEPARTMENT - ENGINEERING DIVISION	
Engineering Services Fees	24
Park Development Fee	
COMMUNITY DEVELOPMENT DEPARTMENT - PLANNING DIVISION	
Planning Services Fees	28
Oak Tree Mitigation Fee	31
COMMUNITY DEVELOPMENT DEPARTMENT - CODE ENFORCEMENT DIVISION	
Code Enforcement Fees	32
PUBLIC SAFETY POLICE DEPARTMENT	
Police Services Fees	33
PUBLIC SAFETY FIRE DEPARTMENT	
*Operational Permits & Inspection Fees	35
Construction Permits Fees	
*Services & Inspection Fees	
*Fire & Life Safety Inspection Fees	41
PUBLIC SERVICES DEPARTMENT	
General Services / Maintenance Services Fees	42
RECREATION & PUBLIC FACILITIES DEPARTMENT	
Recreation Programs and Public Facilities Fees	43
FULLY BURDENED RATES	44

^{*} New fees in effect on January 1, 2019

ADMINISTRATIVE SERVICES DEPARTMENT

SERVICE PROVIDED	<u>FEE</u>
ANNEXATION INTO EXISTING CFD	\$4,630
ANNEXATION INTO EXISITING L&L	\$4,314
APPEALS FEE – CITY MANAGER	\$500
APPEALS FEE – CITY COUNCIL	\$2,000
BUSINESS LICENSE APPLICATION	\$21
BUSINESS LICENSE APPLICATION – HOME BUSINESS	\$103
CABLE TV FRANCHISE APPLICATION	\$5,000
CREATION OF FINANCING DISTRICT (bonds)	\$32,625
CREATION OF FINANCING DISTRICT (services)	\$32,625
FRANCHISE APPLICATION CATV	\$5,000
Established by RMC §5.16.040.	
Any consultant expenses incurred are to be charged at rate billed.	
RECORDS REQUEST:	
Section §6253 of the Govt. Code limits the fee recovery for these services.	
Building Records Research	.10/pg
Document Printing and Copying – paper items	.10/pg
Document Printing and Copying – digital items	\$10.00
Police Crime Report Reproduction	.10/pg
Fire Report Reproduction Charges	.10/pg
Records Research Services	.10/pg
RETURNED CHECK PROCESSING (1st Time)	\$25
RETURNED CHECK PROCESSING (additional times)	\$35

1	SERVICE PROVIDED	FEE
I	. BUILDING PERMIT PROCESSING	
	Building permit processing includes all the necessary work associated with a	ccepting, processing and issuing

Building permit processing includes all the necessary work associated with accepting, processing and issuing building permit applications, including filing, record keeping and reports.

Permit Processing Fee \$61

II. BUILDING INSPECTION/BUILDING PERMIT FEE

Building inspection costs are recovered by collection of permit fees. Permit fees are based on a combination of project valuation, building size and fixed rate schedule. In order to calculate the building permit fee, the project valuation must first be determined.

Valuation Determinations

Valuation rate for most structures is as per ICC publication, "Building Journal", rate schedule (updated periodically). Where not applicable, the Building Official may accept actual documented value or will assign an appropriate value.

Valuation Criteria for One and Two Family Residential (Wood Frame):

0 – 1300 Sq. Ft. Lower Rate 1301-2400 Sq. Ft. Median Rate (calculated)

2401 Sq. Ft. and Up Higher Rate

BUILDING PERMIT FEE – VALUATION TABLE

Minimum Building Permit Fee (Individual or Combination) (Does not include Building Permit Processing Fee and Records Maintenance Fee)

\$168

Minimum Value	Maximum Value	Base Rate \$	Plus \$\$	For every
\$1.00	\$500.00	\$23.78	\$0.00	0.00
\$501.00	\$2,000.00	\$23.78	\$3.13	100.00
\$2,001.00	\$25,000.00	\$71.34	\$14.39	1,000.00
\$25,001.00	\$50,000.00	\$400.50	\$10.39	1,000.00
\$50,001.00	\$100,000.00	\$659.57	\$7.20	1,000.00
\$100,001.00	\$500,000.00	\$1,017.52	\$5.63	1,000.00
\$500,001.00	\$1,000,000.00	\$3,246.55	\$5.01	1,000.00
\$1,000,001.00	and up	\$5,634.53	\$3.13	1,000.00

SERVICE PROVIDED con't.

<u>FEE</u>

III. BUILDING PLAN CHECK

Building plan check fees are based on a percentage of the building permit fee. It is necessary to first determine the building permit fee in order to calculate the plan check fee.

A.	Building Plan Check	75% of Building Permit Fee
В.	Production Home Review	\$460
C.	Non-Residential Plan Check Plumbing Electrical Mechanical	50% of Plumbing Permit Fee 50% of Electrical Permit Fee 50% of Mechanical Permit Fee
D.	Miscellaneous Plan Check Fee Energy Plan Check Fee (commercial) Disabled Access Plan Check Fee (commercial)	5% of Building Permit Fee Minimum Fee - \$25 Minimum Fee - \$25
E.	Special Consultant Services	Per Consultant Agreement
F.	Additional Plan Review required by changes, additions, or revisions to approved plans	Actual Cost

IV. PLUMBING PERMIT FEES

Plumbing inspection costs are recovered by collection of plumbing permit fees. Plumbing permit fees are based on square footage based on the schedule below.

Plumbing Permit Fees	
Minimum Plumbing Permit Fee (Individual or Combination) (Does not include Building Permit Processing Fee and Records Maintenance Fee)	Ç
Plumbing permit-permit issuance	(
Plumbing permit-residential up to 5,000 Sq Ft	\$2
Plumbing permit-residential >5,000 Sq Ft	\$3
Plumbing permit-commercial 0-10,000 Sq. Ft.	\$:
Plumbing permit-commercial 10,001-20,000 Sq. Ft.	\$:
Plumbing permit-commercial 20,001-30,000 Sq. Ft.	\$4
Plumbing permit-commercial 30,001-40,000 Sq. Ft.	\$!
Plumbing permit-commercial 40,001-50,000 Sq. Ft.	\$6
Plumbing permit-commercial >50,000 Sq. Ft.	\$(

SERVICE PROVIDED con't. FEE V. MECHANICAL PERMIT FEES Mechanical inspection costs are recovered by collection of mechanical permit fees. Mechanical permit fees are based on square footage based on the schedule below. Mechanical Permit Fees Minimum Plumbing Permit Fee (Individual or Combination) (Does not include Building Permit Processing Fee and Records Maintenance Fee) \$90 Mechanical permit-permit issuance \$24 \$284 Mechanical permit-residential up to 5,000 Sq Ft Mechanical permit-residential >5,000 Sq Ft \$368 Mechanical Permit-commercial 0-10,000 Sq. Ft. \$300 Mechanical Permit-commercial 10,001-20,000 Sq. Ft. \$375 Mechanical Permit-commercial 20,001-30,000 Sq. Ft. \$450 Mechanical Permit-commercial 30,001-40,000 Sq. Ft. \$525 Mechanical Permit-commercial 40,001-50,000 Sq. Ft. \$600 Mechanical Permit-commercial >50,000 Sq. Ft. \$675 VI. ELECTRICAL PERMIT FEES Electrical inspection costs are recovered by collection of electrical permit fees. Electrical permit fees are based on square footage based on the schedule below. **Electrical Permit Fees** Minimum Electrical Permit Fee (Individual or Combination) \$90 (Does not include Building Permit Processing Fee and Records Maintenance Fee) Electrical permit-permit issuance \$24 Electrical permit-residential up to 5,000 Sq Ft \$284 Electrical permit-residential >5,000 Sq Ft \$368 \$300 Electrical Permit-commercial 0-10,000 Sq. Ft. Electrical Permit-commercial 10,001-20,000 Sq. Ft. \$375 Electrical Permit-commercial 20,001-30,000 Sq. Ft. \$450 Electrical Permit-commercial 30,001-40,000 Sq. Ft. \$525 Electrical Permit-commercial 40,001-50,000 Sq. Ft. \$600 Electrical Permit-commercial >50,000 Sq. Ft. \$675

FEE SERVICE PROVIDED con't. **IV. BUILDING – MISCELLANEOUS FEES** The following service categories are based on actual hourly rates or a set fee. Whenever hourly rates are referenced in this fee schedule, the rate used is the fully burdened hourly rate. ADDITIONAL PLAN REVIEW REQUIRED BY CHANGES, ADDITIONS, OR **Actual Cost REVISIONS TO APPROVED PLAN ALTERNATE METHODS & MATERIALS** \$250 APPEALS BOARD CONSTRUCTION ADVISORY \$250 **BOARD OF APPEALS FEE** \$250 **BUILDING MISCELLANEOUS SERVICES Actual Cost BUILDING PERMIT REISSUANCE** \$150 **BUILDING PRELIMINARY PROJECT REVIEW** \$0 CASP \$300 Inspection Review \$375 CERTIFICATE OF OCCUPANCY **Certificate of Occupancy** \$125 **Temporary Certificate of Occupancy** \$500 **DEMOLITION PERMIT** \$225 \$3 **ELECTRONIC PLAN SCANNING (PER SHEET) END PROCESSING FEE Actual Cost ESS PERMIT** \$140 **ESS/PV COMBO PERMIT** \$590 FIRE CONSTRUCTION INSPECTION FEE (COMMERCIAL) 5% of Building Inspection Fee FIREPLACE INSERT \$250 **GROUND MOUNTED PV SYSTEM - RESIDENTIAL** \$425 INSPECTIONS OUTSIDE OF NORMAL BUSINESS HOURS \$275 JOB CARD REPLACEMENT \$20 LANDSCAPE PLAN REVIEW (Model/Production homes only) \$200

VICE PROVIDED con't.	<u>F</u>
LARGE FORMAT COPIES	\$
LIFE SAFETY INSPECTION (PER HOUR)	\$3
MANUFACTURED STRUCTURE SETUP	\$5
MASSAGE BUSINESS INSPECTIONS/MCBO PROCESSING	\$2
MINIMUM SIGN PERMIT INSPECTION/PERMIT FEE	\$
OCCUPANCY PERMIT CHANGE	\$3
PHOTOVOLTAIC PERMITS	
- PV Fee – Residential (15kW or less)	\$4
- PV Fee – Residential (more than 15kW)	\$450 + \$15 per kW over
- PV Fee – Commercial (50kW or less)	\$1,0
- PV Fee – Commercial (50kW – 250kW)	\$1,000 + \$7 per kW over 50l
- PV Fee – Commercial (more than 250kW)	\$2,400 + \$5 per kW over 250 k
PLAN DUPLICATION	\$3
PLANNING DIVISION INSPECTION FEE (COMMERCIAL)	5% of Building Inspection F
POOL/SPA PERMITS	
- Pool Permit	\$6
- Spa Permit	\$5
- Pool with Spa Permit	\$7
- Portable Spa Permit	\$2
RECORDS MAINTENANCE FEE	
REFUND PROCESSING FEE	\$1
RE-INSPECTION FEE	\$1
RESIDENTIAL FIRE SPRINKLER FEE	\$2
SPECIAL CONSULTANT SERVICE	As per Consultant Ag
- City Handling Charge	Hourly Ra
STREET ADDRESS CHANGE	\$4
UNPERMITTED WORK PENALTY	Charged for the permit that w
	2X the fee amou



COMMUNITY PARK FEE

The purpose of the Community Park and Recreational Facilities Improvement Fee (Community Park Fee) is to finance community park and city-wide recreational facilities improvements to reduce the impacts of increased use of existing facilities by the expanding population caused by new development within the city. This fee shall be charged and paid upon the application for any building permit for all non-exempt new development within the City of Rocklin.

The Community Park Fee schedule shall be as follows:

Type of Residential UseFee AmountSingle Family Residential\$711/dwelling unitMulti-Family Residential\$569/dwelling unit

Definition:

"New Development" shall mean construction of a residential structure on a legal lot which has not been the site of previous residential construction for which a building permit is required.

"Exempt Development" shall mean all other development including but not limited to, additions, alterations, remodels, and structures other than residential dwelling units.

Single Family residential shall mean all detached-individual dwelling units, manufactured housing units on individual lots, duplexes, and half-plexes.

Multi-Family residential shall mean triplexes, apartments, townhouses, and condominiums.

This fee shall be in effect on May 30, 1999 and thereafter.



NORTHWEST ROCKLIN COMMUNITY PARK FEE

The following fees are only applicable to development within the Whitney Ranch/Sunset Ranchos and Highway 65 Planning Areas within North West Rocklin.

WHITNEY RANCH COMMUNITY PARK FEE			
ZONING AREA	COMMUNITY PARK COST	PLUS 4% ADMIN FEE	TOTAL WHITNEY RANCH COMMUNITY PARK FEE
Whitney Ranch			
Single Family	\$3,676	\$147	\$3,823 per unit
PD-20	\$2,124	\$85	\$2,209 per unit
PD-BP	\$11,593	\$464	\$12,057 per acre
PD-C	\$6,763	\$271	\$7,033 per acre
Hwy 65 Corridor			
ВР	\$11,593	\$464	\$12,057 per acre
С	\$6,763	\$271	\$7,033 per acre
BP/C	\$6,763	\$271	\$7,033 per acre

City of Rocklin Impact Mitigation Fees

CONSTRUCTION TAX

Purpose:

For the acquisition and development of parks, open space, bike trails, public buildings, and fire equipment needed as a result of increased development within the city.

Tax Rate:

Multi Family / Industrial	.01397 x Valuation
Single Family / Commercial	.01050 x Valuation

Construction Tax is not applicable to:

- A. Garages, sheds, carports, gazebos, pools, spas, patios, decks, patio or deck covers, and similar structures or outdoor appurtenances accessory to any existing residential building;
- B. Alterations, repairs, and remodeling of existing residential buildings, including increases in interior floor area of up to six hundred square feet or twenty percent of the existing living area of the building, whichever is greater. This exception shall not apply to the creation or addition of a separate living unit to an existing residential building;
- C. Alterations, repairs, or remodeling of any existing nonresidential building or structure that does not increase the total interior floor area of the building or structure. This exception does not apply to initial interior improvements of partially constructed shell buildings;
- D. Reconstruction or repair of any building or structure which was damaged by earthquake, fire, flood or other natural cause over which the owner had no control; provided, that the dwelling is rebuilt or repaired to approximately the same configuration and same square footage as before the damage occurred, and the building permit for the work is applied for within one year of the occurrence of the damages. Compliance with any applicable ordinance or law is not a cause over which the owner had no control;
- E. Additions, repairs or replacements of plumbing, mechanical, electrical, air pollution control, fire extinguishing, processing or similar equipment to existing buildings;
- F. Additions of minor accessory structures which do not significantly impact the need for public facilities.

*This fee is to be coordinated with the Public Facilities Impact Fee for applicable projects.

PUBLIC FACILITIES IMPACT FEE* (Ordinance 893)

PUBLIC FACILITIES FEE

Land Use	Facility Standard Cost Per Capita ¹	Density ²	Fee
Residential ³			
Single Family	\$ 1,439	2.91	\$4,187 per unit
Multiple Family	1,439	1.48	\$2,130 per unit
<u>Nonresidential</u>			
Commercial/Retail	\$ 446	2.50	\$ 1.12 per sq. ft.
Office	446	3.33	\$ 1.49 per sq. ft.
Light Industrial	446	1.67	\$ 0.74 per sq. ft.

¹Standard per resident for residential development and per employee for nonresidential development

Coordination with existing Construction Tax

The City will continue to collect the construction tax at its current rate at the time of the building permit. The City will credit the public facilities fee owed on each development project for the amount of the construction tax paid. If the construction tax exceeds the public facilities fee, the entire remaining amount of the construction tax will still be paid.

Sometimes building permits for the same project are issued in two stages. For example, some nonresidential structures are first constructed as a building shell without interior (tenant) improvements. Later a second permit is issued for the tenant improvements. The public facilities fee will be paid on the <u>first permit only</u>, so the same project does not pay for its facilities impact fee twice. The construction tax will continue to be paid on all permits. If the public facilities fee exceeds the construction tax on the first permit, there will be no refund of the fee or additional credits applied against the construction tax paid on the subsequent permits for improvements to the same structure. If the size of the original structure is expanded at a later date, then the public facilities would again apply but only on the incremental increase in building square feet, with the same procedure for a credit against the construction tax.

²Persons per housing unit for residential units; employees per 1,000 square feet for nonresidential development

³Based on Uniform Building Code (UBC) occupancy designations, Single Family Residential (R-3) includes single family residences, second units, and individual lot town homes. Multiple Family Residential (R-1) includes apartments and airspace condominiums.

^{*} This fee is to be coordinated with the Construction Tax for applicable projects.

TRAFFIC FEE

(Resolution 2011-125)

A. The amount of the traffic impact fee shall be based on land use and shall be determined by the Chief Building Official in accordance with the following table:

LAND USE		<u>FEE</u>
Single-family Residential	1-8 units/acre	\$ 3,774/DUE
Multi-family Residential	Over 8 units/acre	\$ 2,378/DUE
Retail & Commercial Centers		\$ 6.038/sq. ft.
Office		\$ 6.604/sq. ft
Industrial		\$ 3.396/sq. ft

- B. It is recognized that within these five categories of land uses, certain uses may deviate in traffic impact potential from the "average" uses. Typically, these deviations occur within the retail and recreational category. Table 5 (see below) in the Plan represents a partial list of uses which may deviate from the "average" impact. Such deviations will be considered on a case-by-case basis. Each case will be evaluated based upon traffic engineering data.
- C. When an application for a building permit is filed to convert an existing development to another type of development that falls within a different land use category listed in paragraph A, above, the Chief Building Official shall determine the amount of the traffic impact fee under this paragraph. The amount of the traffic impact fee shall be the difference obtained by subtracting the traffic impact fee calculated for the existing development using the table in paragraph A from the traffic impact fee calculated for the proposed development using the table in paragraph A. If the difference is 0 or a negative number, no impact fee shall be owing.

	<u>Table 5</u>		
Partial List of Land Uses Which <u>May</u> De	Partial List of Land Uses Which May Deviate From Average Dwelling Unit Equivalents		
Auto Dealerships	Hardware Stores		
Banks	Hospitals		
Churches	Hotels/Motels		
Coffee Shops	Lumber Yards		
Convalescent Homes	Mini-Storage		
Convenience Markets	Nurseries		
Discount Clubs	Regional Centers		
Fast-food Establishments	Restaurants		
Furniture Stores	Retirement Communities		
Golf Courses	Warehouses		



WHITNEY INTERCHANGE FEE

(Ordinance 932) (Annual Escalation by Reso 2015-2)

The following fees are only applicable to development within the Whitney Ranch/Sunset Ranchos and Highway 65 Planning Areas within North West Rocklin.

OWNER	COST PER UNIT OR ACRE
WHITNEY RANCH	
Sunset Ranchos Investors (SRI, LLC)	
Single Family	\$622 per unit
PD-20	\$448 per unit
PD-BP	\$21,016 per acre
PC-C and PD-NC	\$23,839 per acre
Shehadeh/Taylor, LLC (SWP)	
PD-C	\$49,657 per acre
HIGHWAY 65 CORRIDOR	
Orchard Creek (JBC)	
С	\$49,251 per acre
BP/C	\$49,251 per acre
Evergreen (Placer Ranch)	
BP	\$20,107 per acre
С	\$22,808 per acre
BP/C	\$22,808 per acre
WJU	
BP/C	\$35,719 per acre
LI	\$10,524 per acre



COMMUNITY DEVELOPMENT DEPARTMENT BUILDING DIVISION PLACER COUNTY JPA FEES

DC WATERSHED DRAINAGE FEE (Ordinance 672)

ZONE	TYPE	DRAINAGE FEE
Secret Ravine	Residential: up to 4 dwelling units	\$311/unit
	per acre	
Secret Ravine	Residential: more than 4 dwelling	\$119/unit
	units per acre	
Secret Ravine	Commercial/Industrial	\$1,427/acre of impervious surface
Antelope Creek	Residential: up to 4 dwelling units	\$274/unit
	per acre	
Antelope Creek	Residential: more than 4 dwelling	\$113/unit
	units per acre	
Antelope Creek	Commercial/Industrial	\$1,350/acre of impervious surface
Pleasant Grove Watershed		None

In determining residential impact fees, the calculation is based on the higher rate being for single family residences in a zone which allows <u>no more than</u> four dwelling units per acre. The lower fee is calculated based on zoning which allows <u>more than</u> four dwelling units per acre.

The higher fee applies to the following residential zones:

R1-12.5

R1-15

RE-20

RE-30

RE-30 NH

All RA zones.

PD-4 or lower

The lower fee applies to the following residential zones:

R1-10

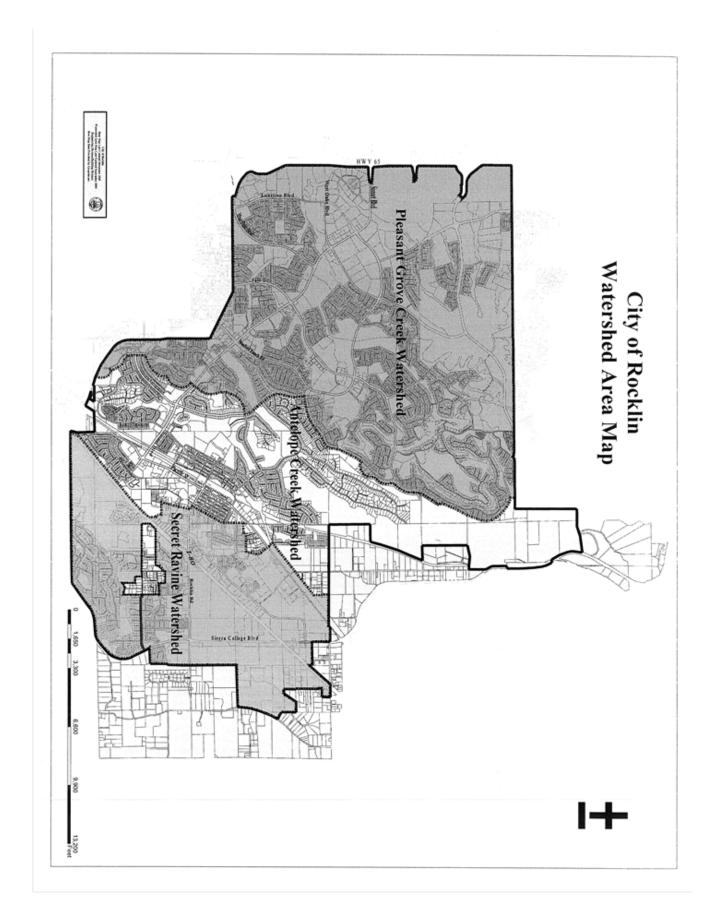
R1-7.5

R1-6

R1-5

PD 4.5 or higher

See Attached Map





COMMUNITY DEVELOPMENT DEPARTMENT BUILDING DIVISION PLACER COUNTY JPA FEES

City of Rocklin Impact Mitigation Fees

HIGHWAY 65 INTERCHANGE IMPROVEMENT FEE

(Resolution 2007-01)

The Board of Directors of the "Bizz Johnson" Highway Interchange Joint Powers Authority has adopted a resolution imposing and charging an Interchange Traffic Fee on all new development within the City Limits of Rocklin, Roseville, and within affected areas of Placer County. The fee is identified as the Highway Interchange Improvement Fee.

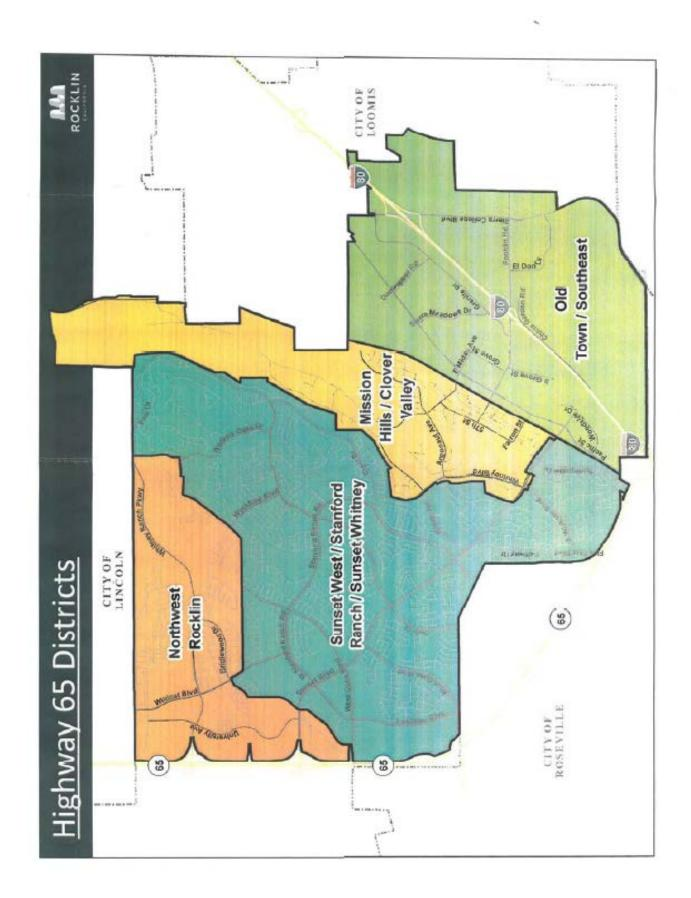
The purpose of this fee is to finance the four interchanges located on the "Bizz Johnson" Highway to reduce the impact of increased traffic created by new development.

The Highway 65 Interchange Improvement Fee is determined through a combination of factors relating to the project location and the type of development.

The fee for a single family dwelling within the City of Rocklin varies between \$294 to \$1,447 per unit, subject to location.

The City of Rocklin is divided into four (4) Highway 65 Fee Districts. Depending on the location and land use category, the fee for a typical commercial development varies widely and is as indicated on the attached schedules by district.

Because these fees are subject to change, we suggest that early in your planning process, you contact the Building Division, (916) 625-5120 to find what fee has been established for the particular use and location of your project.



Highway 65 JPA Impact Fees

Jurisdiction: Rocklin
District: Stanford Ranch/Sunset Whitney/Sunset West July 2017 Annual Adjustment Factor = 1.0237 July 2018 Annual Adustment Factor = 1.0288

	t per DUE: \$1,054 (2016 Fee Update)		•		
ITE			Cost per DUE with Inf	Fee	
	Land Use Category	Unit	per Unit	per Unit	
	Industrial Light Industrial	1,000 s.f.	0.910	\$1,010.14	
	Heavy Industrial	1,000 s.f.	0.178	\$1,010.15	
	Industrial Park	1,000 s.f.	0.798	\$885.8	
	Manufacturing	1,000 s.f.	0.685	\$760.3	
	Warehousing	1,000 s.f.	0.300	\$333.0	
	Mini-Warehousing	1,000 s.f.	0.148	\$164.2	
	Residential Single Femily	DU	1.000	\$1,110.0	
	Single Family Apartment	DU	0.620	\$688.2	
	Condominium	DU	0.780	\$865.8	
	Mobile Home Park	DU	0.590	\$654.9	
251	Senior Adult Housing - Detached	DU	0.270	\$299.7	
252	e e e e e e e e e e e e e e e e e e e	DU	0.230	\$255.3	
	Congregate Care	DU	0.070	\$77.7	
	Recreational Home Lodging	DU	0.109	\$120.9	
	Hotel	Room	0.545	\$604.9	
	All Suites Hotel	Room	0.364	\$404.0	
	Business Hotel	Room	0.563	\$624.9	
320	Motel	Room	0.355	\$394.0	
	Recreational				
	City Park	Acre	0.184	\$204.2	
	Golf Course	Hole 1,000 s.f.	3.732	\$4,142.6 \$1,640.5	
	Movie Theater Health/Fitness Club	1,000 s.f. 1,000 s.f.	1.486 1.589	\$1,649.5 \$1,763.8	
	Athletic Club	1,000 s.f.	2.682	\$2,977.1	
	Recreational Community Center	1,000 s.f.	1.233	\$1,368.6	
	Institutional	•	• •	, ,.	
520	Elementary School	1,000 s.f.	0.832	\$923.5	
	Private School (K - 12)	1,000 s.f.	1.170	\$1,298.7	
	High School	1,000 s.f.	0.751	\$833.6	
	Church	1,000 s.f.	0.386	\$428.4	
	Day Care Center Library	1,000 s.f. 1,000 s.f.	3.653 5.125	\$4,054.9 \$5,688.9	
	Medical	1,000 8.1.	5.125	\$3,066.2	
	Hospital	1,000 s.f.	0.917	\$1,017.9	
	Nursing Home	1,000 s.f.	0.311	\$345.2	
630	Clinic	1,000 s.f.	4.575	\$5,078.4	
	Office				
710	Up to 50,000 s.f.	1,000 s.f.	3.998	\$4,437.9	
	50,001-150,000 s.f. 150,001-300,000 s.f.	1,000 s.f. 1,000 s.f.	1.783 1.379	\$1,979.2 \$1,530.7	
	300,001-500,000 s.f.	1,000 s.f.	1.239	\$1,530.7 \$1,375.3	
	500,001-500,000 s.f.	1,000 s.f.	1.164	\$1,292.0	
	> 800,000 s.f.	1,000 s.f.	1.145	\$1,271.0	
720		1,000 s.f.	2.804	\$3,112.5	
	Retail				
	Lumber Yard	1,000 s.f.	0.550	\$610.5	
	Speciality Center	1,000 s.f.	1.522	\$1,689.4	
	Discount Store	1,000 s.f. 1,000 s.f.	1.022	\$1,134.4	
817	Hardware Store Nursery	1,000 s.f. 1,000 s.f.	0.592 0.849	\$657.1 \$942.4	
820	•	1,000 3.1.	0.017	φ/-τ2τ	
	< 200,000 s.f.	1,000 s.f.	1.272	\$1,411.9	
	200,001-500,000 s.f.	1,000 s.f.	1.384	\$1,536.3	
	500,000s.f1,000,000 s.f.	1,000 s.f.	1.441	\$1,599.5	
	>1,000,000 s.f.	1,000 s.f.	1.528	\$1,696.1	
931		1,000 s.f.	2.959	\$3,284.6	
	High Turnover Restaurant	1,000 s.f.	2.845	\$3,158.0 \$4,836.4	
933	Fast Food w/o Drive-In Fast Food Drive-In	1,000 s.f. 1,000 s.f.	4.357 5.439	\$4,836.4 \$6,037.5	
934	Quick Lube Vehicle Shop	1,000 s.r. Service Pos.	1.895	\$6,037.5 \$2,103.5	
	Automobile Care Center	1,000 s.f.	1.136	\$1,261.0	
841		1,000 s.f.	0.956	\$1,061.2	
843	Automobile Parts Sales	1,000 s.f.	3.358	\$3,727.5	
	Gas Station	Fueling Position	1.054	\$1,169.9	
945		Fueling Position	1.027	\$1,140.0	
946		Fueling Position	1.053	\$1,168.8	
848 850	Tire Store Supermarket	1,000 s.f. 1,000 s.f.	1.461 1.547	\$1,621.7 \$1,717.2	
851		1,000 s.f. 1,000 s.f.	3.459	\$1,717.2 \$3,839.6	
852		1,000 s.f. 1,000 s.f.	2.282	\$2,533.1	
853	Convenience Market w/Gas Pumps	1,000 s.f.	3.361	\$3,730.8	
861	Discount Club	1,000 s.f.	1.519	\$1,686.1	
862		1,000 s.f.	0.436	\$483.9	
863	Electronics Superstore	1,000 s.f.	0.972	\$1,078.9	
864	Toy/Childrens Superstore	1,000 s.f.	1.060	\$1,176.6	
880	Drugstore W/O Drive-Thru	1,000 s.f.	1.421	\$1,577.3	
881	Drugstore W/Drive-Thru	1,000 s.f.	1.819	\$2,019.1	
	Furniture Store	1,000 s.f.	0.253	\$280.8	
890 911	Walk-In Bank	1,000 s.f.	2.989	\$3,317.9	

Highway 65 JPA Impact Fees

Jurisdiction: Rocklin
District: Mission Hills/Clover Valley

July 2017 Annual Adjustment Factor = 1.0237 July 2018 Annual Adustment Factor = 1.0288

	t per DUE: \$610.00 (2016 Fee Update)		Cost per DUE with Inflation = \$642.43	
ITE	I III C.	TT 1:	DUE	Fee
	Land Use Category Industrial	Unit	per Unit	per Unit
	Light Industrial	1,000 s.f.	0.910	\$584.
	Heavy Industrial	1,000 s.f.	0.178	\$114.
	Industrial Park	1,000 s.f.	0.798	\$512.
140	Manufacturing	1,000 s.f.	0.685	\$440.
	Warehousing	1,000 s.f.	0.300	\$192.
	Mini-Warehousing	1,000 s.f.	0.148	\$95.
	Residential	DU	1 000	6642
	Single Family Apartment	DU DU	1.000 0.620	\$642. \$398.
	Condominium	DU	0.780	\$501.
	Mobile Home Park	DU	0.590	\$379.
	Senior Adult Housing - Detached	DU	0.270	\$173.
	Senior Adult Housing - Attached	DU	0.230	\$147.
	Congregate Care	DU	0.070	\$44.
	Recreational Home	DU	0.109	\$70.
	Lodging	_		
	Hotel	Room	0.545	\$350.
	All Suites Hotel	Room	0.364	\$233.
	Business Hotel Motel	Room Room	0.563 0.355	\$361. \$228.
	Recreational	KOOIII	0.333	\$220.
	City Park	Acre	0.184	\$118.
	Golf Course	Hole	3.732	\$2,397.
	Movie Theater	1,000 s.f.	1.486	\$954.
	Health/Fitness Club	1,000 s.f.	1.589	\$1,020.
	Athletic Club	1,000 s.f.	2.682	\$1,723.
	Recreational Community Center	1,000 s.f.	1.233	\$792.
	Institutional	1,000 s.f.	0.832	\$534
	Elementary School Private School (K - 12)	1,000 s.f.	1.170	\$334 \$751.
	High School	1,000 s.f.	0.751	\$482.
	Church	1,000 s.f.	0.386	\$247.
	Day Care Center	1,000 s.f.	3.653	\$2,346.
	Library	1,000 s.f.	5.125	\$3,292.
	Medical			
	Hospital	1,000 s.f.	0.917	\$589.
	Nursing Home	1,000 s.f.	0.311	\$199.
	Clinic Office	1,000 s.f.	4.575	\$2,939.
	Up to 50,000 s.f.	1,000 s.f.	3.998	\$2,568.
	50,001-150,000 s.f.	1,000 s.f.	1.783	\$1,145.
	150,001-300,000 s.f.	1,000 s.f.	1.379	\$885.
	300,001-500,000 s.f.	1,000 s.f.	1.239	\$795.
	500,001-800,000 s.f.	1,000 s.f.	1.164	\$747.
	> 800,000 s.f.	1,000 s.f.	1.145	\$735.
	Medical - Dental Office Building Retail	1,000 s.f.	2.804	\$1,801.
	Lumber Yard	1,000 s.f.	0.550	\$353.
	Speciality Center	1,000 s.f.	1.522	\$977.
	Discount Store	1,000 s.f.	1.022	\$656
	Hardware Store	1,000 s.f.	0.592	\$380.
817	Nursery	1,000 s.f.	0.849	\$545.
820	Shopping Center			
	< 200,000 s.f.	1,000 s.f.	1.272	\$817.
	200,001-500,000 s.f.	1,000 s.f.	1.384	\$889.
	500,000s.f1,000,000 s.f.	1,000 s.f.	1.441	\$925.
021	>1,000,000 s.f.	1,000 s.f.	1.528	\$981.
	Quality Restaurant	1,000 s.f.	2.959	\$1,900.
	High Turnover Restaurant Fast Food w/o Drive-In	1,000 s.f. 1,000 s.f.	2.845 4.357	\$1,827. \$2,799.
	Fast Food Drive-In	1,000 s.f.	5.439	\$2,799. \$3,494.
	Quick Lube Vehicle Shop	Service Pos.	1.895	\$1,217.
	Automobile Care Center	1,000 s.f.	1.136	\$729.
	New Car Sales	1,000 s.f.	0.956	\$614.
843	Automobile Parts Sales	1,000 s.f.	3.358	\$2,157.
	Gas Station	Fueling Position	1.054	\$677.
	Gas Station w/Convenience Market	Fueling Position	1.027	\$659.
	Gas/Serv. Stn. W/Conv. Mkt./Wash	Fueling Position	1.053	\$676.
	Tire Store	1,000 s.f.	1.461	\$938
	Supermarket	1,000 s.f.	1.547	\$993.
851 852		1,000 s.f.	3.459	\$2,222. \$1,466.
	Convenience Market < 24-hour Convenience Market w/Gas Pumps	1,000 s.f.	2.282	\$1,466. \$2,159.
	Discount Club	1,000 s.f. 1,000 s.f.	3.361 1.519	\$2,159. \$975.
	Home Improvement Superstore	1,000 s.f.	0.436	\$975. \$280.
	Electronics Superstore	1,000 s.f.	0.430	\$280. \$624.
864	Toy/Childrens Superstore	1,000 s.f.	1.060	\$680.
	Drugstore W/O Drive-Thru	1,000 s.f.	1.421	\$912.
881	Drugstore W/Drive-Thru	1,000 s.f.	1.819	\$1,168
890	Furniture Store	1,000 s.f.	0.253	\$162.
911	Walk-In Bank	1,000 s.f.	2.989	\$1,920.
	Drive-In Bank	1,000 s.f.	4.432	\$2,847.

Highway 65 JPA Impact Fees

Jurisdiction:

July 2017 Annual Adjustment Factor = 1.0237

District: Old Town/Southeast		July 2018 Annual Adustment	Factor = 1.0288
Cost per DUE: \$558.00 (2016 Fee Update	re)	Cost per DUE with Inflation = \$587.67	
ITE Code Land Use Category	Unit	DUE per Unit	Fee per Unit
	Ollit	per Onit	per Ollit
Industrial	1.000 - 6	0.010	¢524.70
110 Light Industrial	1,000 s.f.	0.910	\$534.78
120 Heavy Industrial	1,000 s.f.	0.178	\$104.61
130 Industrial Park	1,000 s.f.	0.798	\$468.96
140 Manufacturing	1,000 s.f.	0.685	\$402.55
150 Warehousing	1,000 s.f.	0.300	\$176.30
151 Mini-Warehousing	1,000 s.f.	0.148	\$86.98
Residential			
210 Single Family	DU	1.000	\$587.67
220 Apartment	DU	0.620	\$364.36
230 Condominium	DU	0.780	\$458.38
240 Mobile Home Park	DU	0.590	\$346.73
251 Senior Adult Housing - Detached	DU	0.270	\$158.67
252 Senior Adult Housing - Attached	DU	0.230	\$135.16
253 Congregate Care	DU	0.070	\$41.14
260 Recreational Home	DU	0.109	\$64.06
Lodging			
310 Hotel	Room	0.545	\$320.28
311 All Suites Hotel	Room	0.364	\$213.91
312 Business Hotel	Room	0.563	\$330.86
320 Motel	Room	0.355	\$208.62
Recreational			·
411 City Park	Acre	0.184	\$108.13
430 Golf Course	Hole	3.732	\$2,193,18

Highway 65 JPA Impact Fees

Jurisdiction: Rocklin
District: Northwest Rocklin Cost per DUE: \$864.00 (2016 Fee Update)

July 2017 Annual Adjustment Factor = 1.0237 July 2018 Annual Adustment Factor = 1.0288

•	per DUE: \$864.00 (2016 Fee Upda		Cost per DUE with Int	flation = \$909.94
ITE Code	Land Use Category	Unit	DUE per Unit	Fee per Unit
	Industrial			
	Light Industrial	1,000 s.f.	0.910	\$828.05
	Heavy Industrial	1,000 s.f.	0.178	\$161.97
	Industrial Park Manufacturing	1,000 s.f.	0.798 0.685	\$726.13
	Warehousing	1,000 s.f. 1,000 s.f.	0.300	\$623.31 \$272.98
	Mini-Warehousing	1,000 s.f.	0.148	\$272.98 \$134.67
	Residential	1,000 3.1.	0.140	\$154.07
	Single Family	DU	1.000	\$909.94
	Apartment	DU	0.620	\$564.16
	Condominium	DU	0.780	\$709.75
240	Mobile Home Park	DU	0.590	\$536.86
251	Senior Adult Housing - Detached	DU	0.270	\$245.68
252	Senior Adult Housing - Attached	DU	0.230	\$209.29
253	Congregate Care	DU	0.070	\$63.70
260	Recreational Home	DU	0.109	\$99.18
	Lodging			
310	Hotel	Room	0.545	\$495.92
311	All Suites Hotel	Room	0.364	\$331.22
312	Business Hotel	Room	0.563	\$512.30
	Motel	Room	0.355	\$323.03
	Recreational			
	City Park	Acre	0.184	\$167.43
	Golf Course	Hole	3.732	\$3,395.90
	Movie Theater	1,000 s.f.	1.486	\$1,352.17
	Health/Fitness Club	1,000 s.f.	1.589	\$1,445.89
	Athletic Club	1,000 s.f.	2.682	\$2,440.46
	Recreational Community Center	1,000 s.f.	1.233	\$1,121.96
	Institutional	1.000	0.002	^==
	Elementary School	1,000 s.f.	0.832	\$757.07
	Private School (K - 12)	1,000 s.f.	1.170	\$1,064.63
	High School	1,000 s.f.	0.751	\$683.36
	Church	1,000 s.f.	0.386	\$351.24
	Day Care Center	1,000 s.f.	3.653	\$3,324.01
	Library	1,000 s.f.	5.125	\$4,663.44
	Medical	1 000 - 6	0.017	¢024.41
	Hospital	1,000 s.f.	0.917	\$834.41
	Nursing Home	1,000 s.f.	0.311	\$282.99
	Clinic Office	1,000 s.f.	4.575	\$4,162.98
	Up to 50,000 s.f.	1,000 s.f.	3.998	\$3,637.94
/10	50,001-150,000 s.f.	1,000 s.f.	1.783	\$1,622.42
	150,001-300,000 s.f.	1,000 s.f.	1.379	\$1,022.42
	300,001-500,000 s.f.	1,000 s.f.	1.239	\$1,127.42
	500,001-500,000 s.f.	1,000 s.f.	1.164	\$1,059.17
	> 800,000 s.f.	1,000 s.f.	1.145	\$1,041.88
720	Medical - Dental Office Building	1,000 s.f.	2.804	\$2,551.47
	Retail	1,000 5.11	2.001	Ψ2,001.17
812	Lumber Yard	1,000 s.f.	0.550	\$500.47
814		1,000 s.f.	1.522	\$1,384.93
	Discount Store	1,000 s.f.	1.022	\$929.96
	Hardware Store	1,000 s.f.	0.592	\$538.68
817		1,000 s.f.	0.849	\$772.54
820	•			
	< 200,000 s.f.	1,000 s.f.	1.272	\$1,157.44
	200,001-500,000 s.f.	1,000 s.f.	1.384	\$1,259.36
	500,000s.f1,000,000 s.f.	1,000 s.f.	1.441	\$1,311.22
	>1,000,000 s.f.	1,000 s.f.	1.528	\$1,390.39
	Quality Restaurant	1,000 s.f.	2.959	\$2,692.51
	High Turnover Restaurant	1,000 s.f.	2.845	\$2,588.78
	Fast Food w/o Drive-In	1,000 s.f.	4.357	\$3,964.61
	Fast Food Drive-In	1,000 s.f.	5.439	\$4,949.16
941		Service Pos.	1.895	\$1,724.34
	Automobile Care Center	1,000 s.f.	1.136	\$1,033.69
	New Car Sales	1,000 s.f.	0.956	\$869.90
	Automobile Parts Sales	1,000 s.f.	3.358	\$3,055.58
944		Fueling Position	1.054	\$959.08
	Gas Station w/Convenience Market	Fueling Position	1.027	\$934.51
	Gas/Serv. Stn. W/Conv. Mkt./Wash	Fueling Position	1.053	\$958.17
	Tire Store	1,000 s.f.	1.461	\$1,329.42
850	1	1,000 s.f.	1.547	\$1,407.68
851		1,000 s.f.	3.459	\$3,147.48
852		1,000 s.f.	2.282	\$2,076.48
853		1,000 s.f.	3.361	\$3,058.31
	Discount Club	1,000 s.f.	1.519	\$1,382.20
	Home Improvement Superstore	1,000 s.f.	0.436	\$396.73
	Electronics Superstore	1,000 s.f.	0.972	\$884.46
	Toy/Childrens Superstore	1,000 s.f.	1.060	\$964.54
	Drugstore W/O Drive-Thru	1,000 s.f.	1.421	\$1,293.02
881	Drugstore W/Drive-Thru	1,000 s.f.	1.819	\$1,655.18
890	Furniture Store	1,000 s.f.	0.253	\$230.21
911	Walk-In Bank	1,000 s.f.	2.989	\$2,719.81
912	Drive-In Bank	1,000 s.f.	4.432	\$4,032.85



COMMUNITY DEVELOPMENT DEPARTMENT BUILDING DIVISION PLACER COUNTY JPA FEES

PLACER COUNTY CAPITAL FACILITIES IMPACT FEE

(COUNTY IMPACT FEE) (Resolution No. 2000-108)

The City of Rocklin is collecting the County Impact Fee at the request of Placer County. The purpose of the Fee is to mitigate the impacts of growth within the city limits on facilities needed to accommodate general county services. The Placer County Board of Supervisors has determined the fees are necessary in order to finance public facilities and to assure that new development pays its fair share for those improvements.

CEE

The County Impact Fee schedule shall be as follows:

I AND LICE*

LAND USE	FEE
Single-Family Residential	\$2,828.73/per dwelling unit
Multi-Family Residential	\$2,059.99/per dwelling unit
Age-Restricted Senior Citizen Housing	\$1,859.83/per dwelling unit
Office Space	\$.54/per square foot
Retail Space	\$.34/per square foot
Industrial Space	\$.28/per square foot
Warehouse Space	\$.08/per square foot

Note: Fees are adjusted for inflation each October, therefore, the fees for future years are not yet available.

^{*}Recognizing that these land use categories are general in nature, each project will be reviewed consistent with the determination made for imposition of City development impact fees.



COMMUNITY DEVELOPMENT DEPARTMENT BUILDING DIVISION PLACER COUNTY JPA FEES

SPRTA FEE

(Resolution 2008-02)

(South Placer Regional Transportation Improvement Program Traffic Fee)

The South Placer Regional Transportation Authority ("Authority") was formed to provide for the coordinated planning, design, financing, acquisition, determination of the timing of construction, and construction, of certain transportation improvements located in the area of the jurisdiction of the Authority.

The purpose of the fee is to finance the public facilities (the "Facilities") described and identified in the Regional Transportation and Air Quality Mitigation Fee Improvement Program to reduce the impacts of increased traffic caused by New Development within the area of jurisdiction of the Authority.

The Fee shall be used to finance the Facilities, including but not limited to, planning, design, administration, environmental compliance, and construction costs.

SPRTA Impact Fees Jurisdiction: Rocklin 2015 Annual Adjustment Factor for Inflation = 1 Distriction: Rocklin 2016 Annual Adjustment Factor for Inflation = 1	.0246904
7	.0246904
District: Rocklin 2016 Annual Adjustment Factor for Inflation = 1 Cost per DUE: \$1,739 2017 Annual Adjustment Factor for Inflation = 1	
2018 Annual Adjustment Factor for Inflation = 1	
Cotton N	IF With Lafferian 61 026
ITE DUE	JE With Inflation = \$1,936 Fee
Code Land Use Category Unit per Unit	per Unit
Industrial	A1.761.00
110 Light Industrial 1,000 s.f. 0.910 120 Heavy Industrial 1,000 s.f. 0.178	\$1,761.99 \$344.65
130 Industrial Park 1,000 s.f. 0.798	\$1,545.13
140 Manufacturing 1,000 s.f. 0.685	\$1,326.33
150 Warehousing 1,000 s.f. 0.300 151 Mini-Warehousing 1,000 s.f. 0.148	\$580.88 \$286.57
Residential	Ψ200.57
210 Single Family DU 1.000	\$1,936.26
220 Apartment DU 0.620 231 Attached Condominium/Townhome DU 0.780	\$1,200.48 \$1,510.28
240 Mobile Home Park DU 0.590	\$1,142.39
251 Senior Adult Housing - Detached DU 0.270	\$522.79
252 Senior Adult Housing - Attached DU 0.230 253 Congregate Care DU 0.070	\$445.34 \$135.54
260 Recreational Home DU 0.109	\$211.05
Lodging	
310 Hotel Room 0.545 311 All Suites Hotel Room 0.364	\$1,055.26 \$704.80
311 All Suites Hotel Room 0.564 312 Business Hotel Room 0.563	\$704.80 \$1,090.11
320 Motel Room 0.355	\$687.37
Recreational 411 City Park Acre 0.184	\$356.27
411 City Park Acre 0.184 430 Golf Course Hole 3.732	\$356.27 \$7,226.10
444 Movie Theater 1,000 s.f. 1.486	\$2,877.28
492 Health/Fitness Club 1,000 s.f. 1.589	\$3,076.71
493 Athletic Club 1,000 s.f. 2.682 495 Recreational Community Center 1,000 s.f. 1.233	\$5,193.04 \$2,387.40
Institutional	
520 Elementary School 1,000 s.f. 0.832	\$1,610.96
536 Private School (K - 12) 1,000 s.f. 1.170 530 High School 1,000 s.f. 0.751	\$2,265.42 \$1,454.13
560 Church 1,000 s.f. 0.386	\$747.39
565 Day Care Center 1,000 s.f. 3.653	\$7,073.14
590 Library 1,000 s.f. 5.125 Medical	\$9,923.31
610 Hospital 1,000 s.f. 0.917	\$1,775.55
620 Nursing Home 1,000 s.f. 0.311	\$602.18
630 Clinic 1,000 s.f. 4.575 Office	\$8,858.37
710 Up to 50,000 s.f. 1,000 s.f. 3.998	\$7,741.15
50,001-150,000 s.f. 1,000 s.f. 1.783	\$3,452.34
150,001-300,000 s.f. 1,000 s.f. 1.379 300,001-500,000 s.f. 1,000 s.f. 1.239	\$2,670.10 \$2,399.02
500,001-800,000 s.f. 1,000 s.f. 1.164	\$2,253.80
> 800,000 s.f. 1,000 s.f. 1.145	\$2,217.01
720 Medical - Dental Office Building 1,000 s.f. 2.804 Retail	\$5,429.26
812 Lumber Yard 1,000 s.f. 0.550	\$1,064.94
814 Specialty Center 1,000 s.f. 1.522	\$2,946.98
815 Discount Store 1,000 s.f. 1.022 816 Hardware Store 1,000 s.f. 0.592	\$1,978.85 \$1,146.26
817 Nursery 1,000 s.f. 0.849	\$1,643.88
820 Shopping Center	*****
< 200,000 s.f. 1,000 s.f. 1.272 200,001-500,000 s.f. 1,000 s.f. 1.384	\$2,462.92 \$2,679.78
500,000s.f1,000,000 s.f. 1,000 s.f. 1,441	\$2,790.14
>1,000,000 s.f. 1,000 s.f. 1,528	\$2,958.60
931 Quality Restaurant 1,000 s.f. 2.959 932 High Turnover Restaurant 1,000 s.f. 2.845	\$5,729.38 \$5,508.65
933 Fast Food w/o Drive-In 1,000 s.f. 4.357	\$8,436.26
934 Fast Food Drive-In 1,000 s.f. 5.439	\$10,531.29
941 Quick Lube Vehicle Shop Service Pos. 1.895 942 Automobile Care Center 1,000 s.f. 1.136	\$3,669.20 \$2,199.59
841 New Car Sales 1,000 s.f. 0.956	\$1,851.06
843 Automobile Parts Sales 1,000 s.f. 3.358	\$6,501.94
944 Gas Station Fueling Position 1.054 945 Gas Station w/Convenience Market Fueling Position 1.027	\$2,040.81 \$1,988.53
945 Gas/Serv. Stn. W/Conv. Mkt./Wash Fueling Position 1.027 946 Gas/Serv. Stn. W/Conv. Mkt./Wash Fueling Position 1.053	\$1,988.53
848 Tire Store 1,000 s.f. 1.461	\$2,828.87
850 Supermarket 1,000 s.f. 1.547 851 Convenience Market 24 hour 1,000 s.f. 3,459	\$2,995.39 \$6,697.51
851 Convenience Market 24-hour 1,000 s.f. 3.459 852 Convenience Market < 24-hour	\$6,697.51 \$4,418.53
853 Convenience Market w/Gas Pumps 1,000 s.f. 3.361	\$6,507.75
861 Discount Club 1,000 s.f. 1.519	\$2,941.17
862 Home Improvement Superstore 1,000 s.f. 0.436 863 Electronics Superstore 1,000 s.f. 0.972	\$844.21 \$1,882.04
864 Toy/Childrens Superstore 1,000 s.f. 0.772	\$2,052.43
880 Drugstore W/O Drive-Thru 1,000 s.f. 1.421	\$2,751.42
881 Drugstore W/Drive-Thru 1,000 s.f. 1.819 890 Furniture Store 1,000 s.f. 0.253	\$3,522.05 \$489.87
911 Walk-In Bank 1,000 s.f. 2.989	\$5,787.47
912 Drive-In Bank 1,000 s.f. 4.432	\$8,581.48



COMMUNITY DEVELOPMENT DEPARTMENT ENGINEERING DIVISION

SERVICE PROVIDED	FEE
CERTIFICATE OF COMPLIANCE	\$1,311
FINAL MAP CHECK	
- Commercial Parcel	\$5,845
- Residential Parcel	\$2,564
- Subdivision	\$7,387
EASEMENT OR PUBLIC RIGHT OF WAY ABANDONMENT	\$1,889
EASEMENT OR PUBLIC RIGHT OF WAY GRANT	\$2,014
FLOOD ZONE DESIGNATION LETTER	\$142
FLOOD ZONE DEVELOPMENT APPEAL	\$1,255
FLOOD ZONE DEVELOPMENT PERMIT	\$1,171
FLOOD ZONE DEVELOPMENT VARIANCE	\$1,255

IMPROVEMENT INSPECTIONS

PROJECT COST	INSPECTION
Dollars	(Factor)
Improvement inspection \$0-\$99,999	0.0725
Improvement inspection \$100,000-\$199,999	0.0373
Improvement inspection \$200,000-\$399,999	0.0367
Improvement inspection \$400,000-\$599,999	0.0345
Improvement inspection \$600,000-\$799,999	0.0323
Improvement inspection \$800,000-\$999,999	0.0282
Improvement inspection \$1,000,000-\$2,999,999	0.0254
Improvement inspection \$3,000,000-\$4,999,999	0.0212
Improvement inspection \$5,000,000-\$6,999,999	0.0184
Improvement inspection \$7,000,000-\$8,999,999	0.0175
Improvement inspection \$9,000,000+	0.0146

SERVICE PROVIDED (continued)

<u>FEE</u>

IMPROVEMENT PLAN CHECKS

PROJECT COST	INSPECTION
Dollars	(Factor)
Improvement plan check \$0-\$99,999	0.0993
Improvement plan check \$100,000-\$199,999	0.0378
Improvement plan check \$200,000-\$399,999	0.0390
Improvement plan check \$400,000-\$599,999	0.0287
Improvement plan check \$600,000-\$799,999	0.0272
Improvement plan check \$800,000-\$999,999	0.0330
Improvement plan check \$1,000,000-\$2,999,999	0.0181
Improvement plan check \$3,000,000-\$4,999,999	0.0119
Improvement plan check \$5,000,000-\$6,999,999	0.0095
Improvement plan check \$7,000,000-\$8,999,999	0.0084
Improvement plan check \$9,000,000+	0.0072

IMPROVEMENT PLAN REVISION	\$543
LOW-IMPACT DESIGN REVIEW	\$1,087
MINOR GRADING INSPECTION	\$491
MINOR GRADING PLAN CHECK	\$1,193
RECORD OF SURVEY PLAN CHECK	\$2,504
REVERSION TO ACREAGE	\$6,076



COMMUNITY DEVELOPMENT DEPARTMENT ENGINEERING DIVISION

PARK DEVELOPMENT FEES

Park Fee Schedule shall be as follows:

	A. With Dedication of Land	B. Without Dedication of Land
Single family	\$1,299 per dwelling unit or lot	\$1,985 per dwelling unit or lot
Multiple	1,199 per dwelling unit or lot	1,799 per dwelling unit or lot
Apartment	1,099 per dwelling unit or lot	1,648 per dwelling unit or lot
Mobile Home	751 per dwelling unit	1,126 per dwelling unit
Second Units	500 per dwelling unit	750 per dwelling unit

- A. Parkland dedication may be required at the discretion of the City. Credit for parkland dedication shall be equivalent to fair market value.
- B. City and developer may enter into an agreement allowing the developer to install park improvements. Such park improvements and location shall be as specified by the City.

Time of collection shall be as follows:

- A. Subdivision Ordinance Park Fee:
- 1. On any subdivision or parcel map, fees in the amounts set forth above shall be collected prior to issuance of building permit. This includes condominiums and townhomes.
- 2. On or before June 30, 1994, the time of collection of park fees shall be reviewed. At that time the City Council has the authority to require fees to be paid prior to final map.
- 3. For those maps that record prior to June 30, 1994, where park fees have not been paid, the entire unpaid park fees are due.
- 4. The park fee paid shall be the park fee which is in effect at the time of issuance of a building permit.
- B. Zoning Code Use Permit Park Fee
- 1. On any single family home, multiple family dwelling, apartment or mobile home for which a use permit is required, park fees in the amount set forth above shall be collected not later than six (6) months from approval of the use permit or prior to any application for a building permit, whichever occurs first, unless a later time for payment has been designated by the approving body.

<u>Definitions:</u> For the purposes of calculating park fees, the following terms shall have the following meanings:

(a) Single Family: Detached, individual dwelling units, including manufactured

housing on individual lots.

(b) Multiple Family: Duplexes, tri-plexes, townhouses and condominiums.

(c) Apartments: Four or more dwelling units on one lot, intended for lease or rental of individual

units.

(d) Mobile Homes: Mobile home units without permanent foundations: mobile home parks.

(e) Secondary Units: An independent single family dwelling unit containing its own sleeping quarters,

kitchen and bathroom facilities, and entrance from the outside, located on a lot already improved with a legal single family dwelling unit. The secondary residential unit may be either attached to or detached from the existing

dwelling unit

APPLICATION TYPE	<u>FEI</u>
ANNEXATION/DE-ANNEXATION PROCESSING	\$16,600
APPEAL	
(To the Planning Commission)	\$2,90
(To the City Council)	\$2,400
COMBINATION APPLICATION	\$16,18
- Incremental fee each additional 50 acres	\$3,213
CONDITIONAL USE PERMIT	
- City Council Review	\$13,21
- Existing Building	\$8,41
- Minor	\$5,81
- Modification	\$5,05
- New Building	\$11,440
DESIGN REVIEW	
- Commercial	\$12,42
- Residential	\$8,93
- Signs	\$3,56
DEVELOPMENT ACTIVITY REPORTS	\$40
DEVELOPMENT AGREEMENT	\$17,05
- Development Agreement Amendment	\$10,83
GENERAL DEVELOPMENT PLAN	\$13,28
- Major Modification	\$12,61
- Modification	\$12,06
GENERAL PLAN AMENDMENT	\$13,72
HISTORICAL REVIEW	\$1,28
HOME OCCUPATION PERMIT – BASIC	\$10
- With Fire Review	\$7
- Modification	\$3
ENVIRONMENTAL - EIR	
- Initial Study & EIR - \$0 TO \$40,000	\$21,60
- Initial Study & EIR - \$40,001 TO \$80,000	\$43,21
- Initial Study & EIR - \$80,001 TO \$120,000	\$64,81
- Initial Study & EIR - \$120,001 TO \$160,000	\$81,60
- Initial Study & EIR - \$160,001 TO \$200,000	\$93,61
- Initial Study & EIR - \$200,001 TO \$240,000	\$105,62
- Initial Study & EIR - \$240,001 TO \$280,000	\$117,63

PLANNING APPLICATIONS (continued)	FEE
INITIAL STUDY & MITIGATED NEGATIVE DECLARATION	\$5,639
INITIAL STUDY & NEGATIVE DECLARATION	\$4,564
LOT LINE ADJUSTMENT MERGER 1ST LINE	\$2,020
- Each Additional Line	\$228
MITIGATION MONITORING (MINIMUM DEPOSIT)	\$2,961
MOBILE PUSHCART REVIEW – NEW	\$1,175
- Renewal	\$441
MODIFICATION OF APPROVED PROJECT	\$4,378
NOTICE OF EXEMPTION	\$829
PLANNING INSPECTION	\$114
PLANNING RE-INSPECTION	\$114
PROJECT PROCESSING COST	Actual Cost
SIGN PERMIT	\$156
SPECIAL EVENT	
- Administrative Review	\$427
Administrative ModificationCity Council Review	\$33 \$4,352
- City Council Review	Ş4,332
SPECIFIC PLAN USE PERMIT	\$1,758
STREET NAME CHANGE	\$2,632
SUBDIVISION ORDINANCE AMENDMENT	\$9,499
SUBSTANTIAL COMPLIANCE REVIEW	\$1,171
TENTATIVE PARCEL MAP	\$9,890
TENTATIVE SUBDIVISION MAP	\$15,116
- Increment	\$3,282
- Modification	\$12,151
TIME EXTENSION REVIEW	\$4,504
TREE PERMIT REVIEW	
- City Council	\$1,848
- Planning Commission	\$964

PLANNING APPLICATIONS (continued)	FEE
VARIANCE REVIEW	\$6,049
VARIANCE REVIEW - ADMINISTRATIVE REVIEW	\$1,093
WRITTEN ZONE VERIFICATION	\$253
ZONE CHANGE REVIEW	\$12,538
ZONING ORDINANCE AMENDMENT	\$11,822
ZONING ORDINANCE INTERPRETATION	\$3,352



OAK TREE MITIGATION FEE

Purpose:

To address the decline of oak woodlands due to urbanization through a considered attempt to balance the benefits of preservation and the cost thereof against the social benefits of private property ownership and development.

Rate:

Mitigation for a 5 gallon oak tree	\$30
Mitigation for a 15 gallon oak tree	\$96
Mitigation for one inch of oak tree	\$96

Application:

For the acquisition of land deemed appropriate for oak tree reforestation; for activities related to the planting, acquisition and maintenance of oak trees; for compensation for arborists retained by the City in connection with the administration of the Oak Tree Preservation Ordinance and Guidelines, and any related programs; for oak tree preservation educational programs; and for activities related to the administration of this fund and the Oak Tree Preservation Ordinance.

Fees are not applicable to:

- A. For the removal of dead, dying or diseased oak trees on undeveloped property where no tree preservation permit is pending.
- B. For the removal of dead, dying or diseased oak trees on multifamily, commercial or industrial property.
- C. For the removal of dead or diseased oak trees on developed single family, duplex or triplex lots.

COMMUNITY DEVELOPMENT DEPARTMENT CODE ENFORCEMENT DIVISION

SERVICE PROVIDED	FEE
ABANDONED SHOPPING CART ABATEMENT	\$266



PUBLIC SAFETY POLICE DEPARTMENT

SERVICE PROVIDED	FEE
ABC LICENSE REVIEW	\$37
ABC LICENSE REVIEW (1 DAY)	\$17
ACCIDENT INVESTIGATION/REPORT	
- <50 PAGES	\$0
- 50 – 75 PAGES	\$5
- >75 PAGES	\$0.10 per page
ADULT RELATED BUSINESS	
- Employee Permit	\$318
- Employee Renewal	\$159
- Operator Permit	\$318
- Operator Renewal	\$159
- Permit Appeal	\$318
- Permit Review	\$159
ANIMAL CATCH & RETURN TO OWNER	\$159
ANIMAL LICENSE/CONTROL	
- 1 Yr Altered	\$18
- 1 Yr Non-Altered	\$38
- 3 Yrs Altered	\$37
- 3 Yrs Non-Altered	\$57
BINGO PERMIT	\$136
BOOKING	Actual Cost
DISTURBANCE RESPONSE CALLBACK - +1 OFFICER	Actual Cost
DISTURBANCE RESPONSE CALLBACK - 1ST OFFICER	Actual Cost
DUI INVOLVED EMERGENCY RESPONSE	Actual Cost
EXPLOSIVE PERMITS	
- <100 Pounds	\$64
- 100+ Pounds	\$64
FINGERPRINTING	\$18
IMPOUNDED VEHICLE RELEASE	\$203

SERVICE PROVIDED (continued)	FEE
MASSAGE ESTABLISHMENT PERMIT - Renewal	\$318 \$159
PARKING ENFORCEMENT	Varies
PATROL RIDE ALONG	\$0
POLICE AUDIO REPRODUCTION PER CD IF 5+	\$7
POLICE PHOTO PER PAGE IF 5+ PAGES	\$7
POLICE REPORT REPRODUCTION - 0-50 PAGES - 51–75 PAGES - 76+ PAGES	\$0 \$5 \$0.10 per page
POLICE VIDEO REPRODUCTION - <5CDS - 5+ CDS	\$22 \$7
POTENTIALLY DANGEROUS DOG LICENSE	\$248
PRIVATE SPECIAL EVENT CONTROL	Actual Cost
RECORDS CHECK CLEARANCE LETTER	\$18
REPOSSESSED VEHICLE RECEIPT	\$18
REVIEW LOCAL CRIMINAL HISTORY	\$17
SECURITY PLAN CHECK	\$34
SOLICITOR PERMIT	\$49
SPECIAL TRAFFIC CONTROL	Actual Cost
TAXI/VEHICLE FOR HIRE DRIVER PERMIT - Renewal	\$159 \$98
TAXI/VEHICLE FOR HIRE OWNER PERMIT - Renewal	\$159 \$98
VEHICLE CITATION SIGNOFF - Non-Rocklin Issued - Rocklin Issued	\$30 \$30
VEHICLE CODE ENFORCEMENT	Varies

PUBLIC SAFETY FIRE DEPARTMENT OPERATIONAL PERMITS & INSPECTIONS

SERVICE PROVIDED	<u>FEE</u>
AEROSOL PRODUCTS	\$306
AMUSEMENT BUILDING	\$306
APARTMENTS/HOTELS/MOTELS	
A) 3 - 16 Units	\$251
B) 17 - 32 Units	\$306
C) 33 or more Units	\$417
CANDLES/OPEN FLAMES	\$306
CARNIVALS AND FAIRS	\$306
COMBUSTIBLE DUST OPERATIONS	\$306
COMBUSTIBLE STORAGE	\$306
COMMERCIAL DAY CARE FACILITY	
A) 7 - 49 Persons	\$306
B) 50 - 149 Persons	\$417
C) 150 or more Persons	\$528
COMPRESSED GASES	\$306
COVERED MALL BUILDINGS	\$306
CRYOGENS	\$306
DRY CLEANING PLANT	\$417
DUST PRODUCING OPERATIONS/STORAGE	\$306
EXHIBIT/TRADE SHOWS	\$306
EXPLOSIVES BLASTING AGENT STORAGE	\$638
FLAMMABLE/COMBUSTIBLE LIQUIDS	\$306
GARAGE REPAIRS/MOTOR VEHICLE FUEL	\$306
HAZARDOUS MATERIALS	\$417
HAZARDOUS PRODUCTION FACILITIES	\$638
HIGH PILED STORAGE	\$306

SERVICE PROVIDED (continued)	FEE
HOT FOOD VENDOR-ANNUAL	\$251
HOT WORKS/CUTTING & WELDING	\$306
INSTITUTIONAL	
A) Less Than 6 Patients	\$306
B) 6 or More Patients	\$417
C) Detention Facilities	\$528
KNOX BOX SERVICING	\$306
LARGE FAMILY DAY CARE	
- Large Family Day Care Inspection	\$300
- Pre-Inspection (at Hourly Rate)	\$110
LIQUID PETROLEUM GAS (LPG)	\$300
LUMBER YARD/WOODWORK	\$300
ORGANIC COATING APPLICATION	\$300
OVENS (INDUSTRIAL BAKING/DRYING)	\$30
PLACES OF ASSEMBLY	
A) Less than 300 Occupant Load	\$30
B) 300 - 999 Occupant Load	\$41
C) 1,000 or more Occupant Load	\$52
PYROTECHNICS & SPECIAL EFFECTS (NOT FIREWORKS)	\$57
- Additional Standby Time (per hour)	\$27
- Additional Engine Company if Needed	\$1,10
PYROTECHNICS PUBLIC DISPLAY (3 HOURS)	\$1,22
- Additional Standby Time (per hour)	\$27
- Additional Engine Company if Needed	\$1,10
RADIOACTIVE MATERIALS	\$30
REFRIGERATION EQUIPMENT	\$30
RESIDENTIAL CARE FACILITIES	
- RCFE	\$30
- 7 or More Residents	\$41
- Pre-Inspection (at Hourly Rate)	\$110
SPRAYING OR DIPPING	\$30

SERVICE PROVIDED (continued)	<u>FEE</u>
TEMPORARY MEMBRANE STRUCTURES A) 401 - 1,499 SF B) 1,500 - 2,999 SF C) 3,000 - 5,999 SF D) 6,000 or more SF	\$251 \$306 \$417 \$528
TIRE STORAGE	\$306
WOOD PRODUCTS	\$306



PUBLIC SAFETY FIRE DEPARTMENT CONSTRUCTION PERMITS

FIRE ALARM - New Installation - New Installation - High Rise - Large Fire Alarm Project (+50 Devices) FIRE CODE BOARD OF APPEALS FIRE PUMP SYSTEM - New Installation (+100 Heads) - New Installation (+100 Heads) - New Installation 100-199 Heads - New Installation 100-199 Heads - New Installation 200+ Heads - New Installation 200+ Heads - Tenant Improvement 1-50 Heads - Tenant Improvement 51+ Heads -	SERVICE PROVIDED	<u>FEE</u>
- General	COMPRESSED GAS SYSTEMS INSPECTION	
- Hazardous Material - Medical Gas - S575 - Medical Gas - New Installation - New Installation - Tenant Improvement - High Rise - Large Fire Alarm Project (+50 Devices) - Large Fire Alarm Project (+50 Devices) - Large Fire Alarm Project (+50 Devices) - FIRE CODE BOARD OF APPEALS - S1,950 - FIRE PUMP SYSTEM - S750 - New Installation 100 Heads - New Installation 100 Heads - New Installation 100 199 Heads - New Installation 100 199 Heads - New Installation 200+ Heads - Tenant Improvement 1-50 Heads - Tenant Improvement 1-50 Heads - Tenant Improvement 51+ Heads - Te		\$731
- Medical Gas \$575 ELECTRIC GATE INSPECTION \$574 FIRE ALARM - New Installation \$5575 - Tenant Improvement \$324 - High Rise Actual Cost - Large Fire Alarm Project (+50 Devices) \$1,630 plus \$.50/device FIRE CODE BOARD OF APPEALS \$1,950 FIRE PUMP SYSTEM \$750 FIRE PUMP SYSTEM \$750 FIRE SPRINKLER SYSTEM-(COMMERCIAL - New Installation 100-199 Heads \$575 - New Installation 100-199 Heads \$5750 - New Installation 200+ Heads \$5750 - Tenant Improvement 1-50 Heads \$5324 - Tenant Improvement 1-50 Heads \$5324 - Tenant Improvement 1-51 Heads \$5324 - Tenant Improvement 1-50 Heads \$5324 - Tenant Improvemen		
ELECTRIC GATE INSPECTION FIRE ALARM - New Installation - Tenant Improvement - High Rise - Large Fire Alarm Project (+50 Devices) FIRE CODE BOARD OF APPEALS FIRE PUMP SYSTEM FIRE SPRINKLER SYSTEM-(COMMERCIAL - New Installation <100 Heads - New Installation 100-199 Heads - New Installation 200+ Heads - New Installation 200+ Heads - Tenant Improvement 1-50 Heads - Tenant Improvement 51+ Heads FIRE STAND PIPE SYSTEM OFF HOURS INSPECTIONS OPEN SPACE & EVA PROJECT PLAN REVISION REVIEW PER HOUR RADIO AMPLIFICATION SYSTEMS Actual Cost SPECIAL CONSULTATION SERVICES Actual Cost SPECIAL CONSULTATION SERVICES Actual Cost SPECIAL CONSULTATION SERVICES		
FIRE ALARM - New Installation - New Installation - High Rise - Large Fire Alarm Project (+50 Devices) FIRE CODE BOARD OF APPEALS FIRE PUMP SYSTEM - New Installation 100 Heads - New Installation 100-199 Heads - New Installation 100-199 Heads - New Installation 200+ Heads - New Installation 200+ Heads - New Installation 200+ Heads - Tenant Improvement 1-50 Heads - Tenant Improvement 51+ Heads - Tenant Improvement 51+ Heads FIRE STAND PIPE SYSTEM - OFF HOURS INSPECTIONS - OPEN SPACE & EVA - PROJECT PLAN REVISION REVIEW PER HOUR RADIO AMPLIFICATION SYSTEMS - Actual Cost SPECIAL CONSULTATION SERVICES - Actual Cost SPECIAL CONSULTATION SERVICES - Actual Cost Actual Cost SPECIAL CONSULTATION SERVICES - Actual Cost	Wealed Gus	43, 3
- New Installation \$575 - Tenant Improvement \$324 - High Rise Actual Cost - Large Fire Alarm Project (+50 Devices) \$1,630 plus \$.50/device FIRE CODE BOARD OF APPEALS \$1,950 FIRE PUMP SYSTEM \$750 FIRE SPRINKLER SYSTEM-(COMMERCIAL - New Installation <100 Heads \$575 - New Installation 100-199 Heads \$750 - New Installation 100-199 Heads \$921 - Tenant Improvement 1-50 Heads \$324 - Tenant Improvement 151+ Heads \$495 FIRE STAND PIPE SYSTEM \$396 OFF HOURS INSPECTIONS \$684 PROJECT PLAN REVISION REVIEW PER HOUR \$133 RADIO AMPLIFICATION SYSTEMS \$400 SPECIAL CONSULTATION SERVICES \$400 SPECIAL CONSULTATION SERVICES \$400 Actual Cost	ELECTRIC GATE INSPECTION	\$574
- Tenant Improvement - High Rise - Large Fire Alarm Project (+50 Devices) - Large Fire Alarm Project (+50 Devices) FIRE CODE BOARD OF APPEALS FIRE PUMP SYSTEM \$750 FIRE PUMP SYSTEM \$750 FIRE SPRINKLER SYSTEM-(COMMERCIAL - New Installation 100 Heads - New Installation 200 Heads - New Installation 200+ Heads - New Installation 200+ Heads - Tenant Improvement 1-50 Heads - Tenant Improvement 51+ Heads FIRE STAND PIPE SYSTEM \$510 HOOD AND DUCT SYSTEM \$396 OFF HOURS INSPECTIONS Actual Cost PROJECT PLAN REVISION REVIEW PER HOUR RADIO AMPLIFICATION SYSTEMS ACTUAL Cost SMOKE MANAGEMENT SYSTEMS ACTUAL Cost SPECIAL CONSULTATION SERVICES ACTUAL Cost	FIRE ALARM	
- High Rise - Large Fire Alarm Project (+50 Devices) FIRE CODE BOARD OF APPEALS FIRE CODE BOARD OF APPEALS FIRE PUMP SYSTEM \$750 FIRE PUMP SYSTEM \$750 FIRE SPRINKLER SYSTEM-(COMMERCIAL - New Installation <100 Heads - New Installation 100-199 Heads - New Installation 2004 Heads - New Installation 2004 Heads - Tenant Improvement 1-50 Heads - Tenant Improvement 51+ Heads FIRE STAND PIPE SYSTEM \$510 HOOD AND DUCT SYSTEM \$396 OPEN SPACE & EVA PROJECT PLAN REVISION REVIEW PER HOUR RADIO AMPLIFICATION SYSTEMS Actual Cost SMOKE MANAGEMENT SYSTEMS Actual Cost SPECIAL CONSULTATION SERVICES Actual Cost	- New Installation	\$579
- Large Fire Alarm Project (+50 Devices) \$1,630 plus \$.50/device FIRE CODE BOARD OF APPEALS \$1,950 FIRE PUMP SYSTEM \$750 FIRE SPRINKLER SYSTEM-(COMMERCIAL - New Installation <100 Heads	- Tenant Improvement	\$324
- Large Fire Alarm Project (+50 Devices) \$1,630 plus \$.50/device FIRE CODE BOARD OF APPEALS \$1,950 FIRE PUMP SYSTEM \$750 FIRE SPRINKLER SYSTEM-(COMMERCIAL - New Installation <100 Heads	- High Rise	Actual Cost
FIRE PUMP SYSTEM FIRE SPRINKLER SYSTEM-(COMMERCIAL - New Installation <100 Heads		\$1,630 plus \$.50/device
FIRE SPRINKLER SYSTEM-(COMMERCIAL - New Installation <a> 4.00 Heads - New Installation 100-199 Heads - New Installation 200+ Heads - New Installation 200+ Heads - Tenant Improvement 1-50 Heads - Tenant Improvement 51+ Heads FIRE STAND PIPE SYSTEM - \$510 HOOD AND DUCT SYSTEM - \$396 OFF HOURS INSPECTIONS - Actual Cost OPEN SPACE & EVA - \$684 PROJECT PLAN REVISION REVIEW PER HOUR - \$133 RADIO AMPLIFICATION SYSTEMS - Actual Cost SMOKE MANAGEMENT SYSTEMS - Actual Cost SPECIAL CONSULTATION SERVICES - Actual Cost	FIRE CODE BOARD OF APPEALS	\$1,950
- New Installation <100 Heads \$575 - New Installation 100-199 Heads \$575 - New Installation 200+ Heads \$921 - Tenant Improvement 1-50 Heads \$324 - Tenant Improvement 51+ Heads \$495 FIRE STAND PIPE SYSTEM \$510 HOOD AND DUCT SYSTEM \$396 OFF HOURS INSPECTIONS Actual Cost OPEN SPACE & EVA \$684 PROJECT PLAN REVISION REVIEW PER HOUR \$133 RADIO AMPLIFICATION SYSTEMS Actual Cost SMOKE MANAGEMENT SYSTEMS Actual Cost SPECIAL CONSULTATION SERVICES Actual Cost	FIRE PUMP SYSTEM	\$750
- New Installation <100 Heads \$575 - New Installation 100-199 Heads \$756 - New Installation 200+ Heads \$921 - Tenant Improvement 1-50 Heads \$324 - Tenant Improvement 51+ Heads \$495 FIRE STAND PIPE SYSTEM \$510 HOOD AND DUCT SYSTEM \$396 OFF HOURS INSPECTIONS Actual Cost OPEN SPACE & EVA \$684 PROJECT PLAN REVISION REVIEW PER HOUR \$133 RADIO AMPLIFICATION SYSTEMS Actual Cost SMOKE MANAGEMENT SYSTEMS Actual Cost SPECIAL CONSULTATION SERVICES Actual Cost	FIRE SPRINKLER SYSTEM-(COMMERCIAL	
- New Installation 100-199 Heads - New Installation 200+ Heads - New Installation 200+ Heads - Tenant Improvement 1-50 Heads - Tenant Improvement 51+ Heads - Tenant Improvement 51+ Heads FIRE STAND PIPE SYSTEM ### STAND PIPE SY		\$579
- New Installation 200+ Heads - Tenant Improvement 1-50 Heads - Tenant Improvement 51+ Heads - Tenant Improvement 51+ Heads FIRE STAND PIPE SYSTEM HOOD AND DUCT SYSTEM OFF HOURS INSPECTIONS Actual Cost OPEN SPACE & EVA PROJECT PLAN REVISION REVIEW PER HOUR RADIO AMPLIFICATION SYSTEMS Actual Cost SMOKE MANAGEMENT SYSTEMS Actual Cost SPECIAL CONSULTATION SERVICES Actual Cost		
- Tenant Improvement 1-50 Heads \$324 - Tenant Improvement 51+ Heads \$495 FIRE STAND PIPE SYSTEM \$510 HOOD AND DUCT SYSTEM \$396 OFF HOURS INSPECTIONS Actual Cost OPEN SPACE & EVA \$684 PROJECT PLAN REVISION REVIEW PER HOUR \$133 RADIO AMPLIFICATION SYSTEMS Actual Cost SMOKE MANAGEMENT SYSTEMS Actual Cost SPECIAL CONSULTATION SERVICES Actual Cost		
- Tenant Improvement 51+ Heads \$495 FIRE STAND PIPE SYSTEM \$510 HOOD AND DUCT SYSTEM \$396 OFF HOURS INSPECTIONS Actual Cost OPEN SPACE & EVA \$684 PROJECT PLAN REVISION REVIEW PER HOUR \$133 RADIO AMPLIFICATION SYSTEMS Actual Cost RE-INSPECTION FEE \$130 SMOKE MANAGEMENT SYSTEMS Actual Cost SPECIAL CONSULTATION SERVICES Actual Cost		
FIRE STAND PIPE SYSTEM \$510 HOOD AND DUCT SYSTEM \$396 OFF HOURS INSPECTIONS Actual Cost OPEN SPACE & EVA \$684 PROJECT PLAN REVISION REVIEW PER HOUR \$133 RADIO AMPLIFICATION SYSTEMS Actual Cost RE-INSPECTION FEE \$130 SMOKE MANAGEMENT SYSTEMS Actual Cost SPECIAL CONSULTATION SERVICES Actual Cost	·	
HOOD AND DUCT SYSTEM \$396 OFF HOURS INSPECTIONS Actual Cost OPEN SPACE & EVA \$684 PROJECT PLAN REVISION REVIEW PER HOUR \$133 RADIO AMPLIFICATION SYSTEMS Actual Cost RE-INSPECTION FEE \$130 SMOKE MANAGEMENT SYSTEMS Actual Cost SPECIAL CONSULTATION SERVICES Actual Cost	- Tenant improvement 51+ neads	\$495
OFF HOURS INSPECTIONS OPEN SPACE & EVA \$684 PROJECT PLAN REVISION REVIEW PER HOUR \$133 RADIO AMPLIFICATION SYSTEMS Actual Cost SMOKE MANAGEMENT SYSTEMS SPECIAL CONSULTATION SERVICES Actual Cost	FIRE STAND PIPE SYSTEM	\$510
OPEN SPACE & EVA \$684 PROJECT PLAN REVISION REVIEW PER HOUR \$133 RADIO AMPLIFICATION SYSTEMS Actual Cost RE-INSPECTION FEE \$130 SMOKE MANAGEMENT SYSTEMS Actual Cost SPECIAL CONSULTATION SERVICES Actual Cost	HOOD AND DUCT SYSTEM	\$396
PROJECT PLAN REVISION REVIEW PER HOUR RADIO AMPLIFICATION SYSTEMS RE-INSPECTION FEE \$130 SMOKE MANAGEMENT SYSTEMS Actual Cost SPECIAL CONSULTATION SERVICES Actual Cost	OFF HOURS INSPECTIONS	Actual Cost
PROJECT PLAN REVISION REVIEW PER HOUR RADIO AMPLIFICATION SYSTEMS RE-INSPECTION FEE \$130 SMOKE MANAGEMENT SYSTEMS Actual Cost SPECIAL CONSULTATION SERVICES Actual Cost		
RADIO AMPLIFICATION SYSTEMS RE-INSPECTION FEE \$130 SMOKE MANAGEMENT SYSTEMS Actual Cost SPECIAL CONSULTATION SERVICES Actual Cost	OPEN SPACE & EVA	\$684
RE-INSPECTION FEE \$130 SMOKE MANAGEMENT SYSTEMS Actual Cost SPECIAL CONSULTATION SERVICES Actual Cost	PROJECT PLAN REVISION REVIEW PER HOUR	\$133
SMOKE MANAGEMENT SYSTEMS Actual Cost SPECIAL CONSULTATION SERVICES Actual Cost	RADIO AMPLIFICATION SYSTEMS	Actual Cost
SPECIAL CONSULTATION SERVICES Actual Cost	RE-INSPECTION FEE	\$130
	SMOKE MANAGEMENT SYSTEMS	Actual Cost
SPECIAL SUPPRESSION SYSTEM \$579	SPECIAL CONSULTATION SERVICES	Actual Cost
	SPECIAL SUPPRESSION SYSTEM	\$579

SERVICE PROVIDED (continued)	<u>FEE</u>
SPRAY BOOTHS	\$409
UNDERGROUND WATER SYSTEMS	\$417

PUBLIC SAFETY FIRE DEPARTMENT SERVICES & INSPECTIONS

SERVICE PROVIDED	FEE
AMBULANCE ASSISTANCE	Actual Cost
EMERGENCY (SPILLED LOAD, HAZMAT, DUI, ETC.) RESPONSES	Actual Cost
FALSE ALARM RESPONSE	
- (Up to 3 per 12 months)	\$0
- (Each after 3 per 12 months)	\$468
FIRE BOARD UP CONTRACTOR PERMIT APPLICATION	\$328
FIRE BOARD UP USE/EVALUATION	\$614
FIRE FLOW HYDRANT TEST	\$417
FIREWORKS SALES PERMITS (BOOTHS)	\$400
LARGE FAMILY DAY CARE PRE-INSPECTION (at Hourly Rate)	\$110
OTHER FIRE CODE PERMITS	\$306
OTHER REQUIRED INSPECTIONS NOT SPECIFICALLY LISTED	\$196
RESIDENTIAL CARE FACILITIES PRE-INSPECTION (at Hourly Rate)	\$110
THEATRICAL FIRE PERFORMANCE	\$306
VEGETATION MANAGEMENT/GRAZING/NUISANCE ABATEMENT ACTIVITIES	
- Grazing Permit	\$348
- Fire Fuel/WUI Reduction Compliance Activity	\$251
WEED ABATEMENT	Actual Cost
WILL SERVE LETTERS/SPECIAL REQUESTS	Actual Cost



PUBLIC SAFETY FIRE DEPARTMENT FIRE & LIFE SAFETY INSPECTIONS

SERVICE PROVIDED	FEE
ANNUAL BUSINESS GENERAL FIRE & LIFE SAFETY INSPECTIONS	\$196

PUBLIC SERVICES DEPARTMENT

SERVICE PROVIDED	FEE
DAMAGED/LOST BARRICADE	\$50
ENCROACHMENT PERMIT	
- Large/Utilities	Actual Cost
- Residential	\$343
- Residential/Commercial (Small)	\$405
OVERWIDE/OVERWEIGHT TRANSPORT PERMIT	
- 1 Time	\$16
- 1 Year	\$90
RESIDENTIAL STREET CLOSURE PERMIT	\$0
SIDEWALK REPAIR	Actual Cost
SPILLED LOAD CLEANUP	Actual Cost
STREET BARRICADE SERVICE	Actual Cost
STREET TREES - TRIMMING & REMOVAL	\$0
VEGETATION REMOVAL FROM PRIVATE PROPERTY	Actual Cost



RECREATION PROGRAMS AND PUBLIC FACILITIES RENTAL & RELATED ACTIVITIES

I. <u>Recreation Programs:</u> The fees for Recreation Program areas, listed below, shall be set by the City Manager or designee for each program at a level that is competitive with and responsive to market conditions. Nonresident program participants may be subject to additional nonresident fees as deemed appropriate by the City Manager or designee.

Recreation Program Areas

Active Adults

Aquatics

Kids Junction

Preschool

Sports and Fitness

Teen Programs

Visual and Performing Arts

II. <u>Public Facility Rentals:</u> The fees for rental of City Facilities, listed below, shall be set by the City Manager or designee at a level that is competitive with and responsive to market conditions. Nonresident facility renters may be subject to additional nonresident fees as deemed appropriate by the City Manager or designee.

Public Facilities

Finnish Temperance Hall

Johnson-Springview Park Disc Golf Course

Johnson-Springview Park Picnic Pavilion Rental

Margaret Azevedo Park

Neighborhood Parks Picnic Facilities

Peter Hill Heritage Park

Quarry Park

Recreation/Preschool Buildings

Rocklin Aquatics Complex

Rocklin Community Center

Rocklin Event Center

Sports Fields (all parks)

Sunset Whitney Recreation Area

Whitney Community Park Picnic Facilities

Whitney High Pool

EXHIBIT 1

CITY OF ROCKLIN SERVICE FEES FULLY BURDENED HOURLY COSTS (1) FOR SELECTED CITY PERSONNEL

	FULLY BURDENED
	HOURLY RATE
ADMINISTRATIVE SERVICES	
Assistant City Manager/Chief Financial Officer	\$260.63
Finance Manager	\$163.03
Financial Analyst	\$133.80
Accounting Technician II	\$90.03
LEGISLATIVE	
City Manager	\$332.90
City Attorney	\$282.04
Assistant City Attorney	\$182.05
City Clerk	\$156.98
Deputy City Clerk	\$109.44
PUBLIC SERVICES	
Director Of Public Services	\$279.80
Deputy Director, Public Services	\$218.58
Public Services Manager	\$162.52
Traffic Maintenance Supervisor	\$147.05
Street Maintenance Supervisor	\$133.22
Landscape Services Supervisor	\$133.22
Environmental Services Specialist	\$123.70
Public Works Inspector II	\$123.70
Engineering Technician I	\$104.08
Public Services Business Technician	\$114.89
Environmental Services Technician	\$109.36
Landscape Services Trades Worker	\$101.55
Landscape Services Worker	\$89.75
Street Maintenance Worker	\$89.75
PUBLIC SAFETY	
Police Chief	\$266.78
Police Captain	\$208.41
Police Lieutenant	\$183.81
Police Sergeant	\$149.95
Police Officer	\$121.56
Community Service Officer	\$91.78
Executive Assistant To The Police Chief	\$86.51
Public Safety Dispatcher II	\$102.80
Police Records Clerk	\$75.62

Animal Control Officer	\$79.40
Fire Chief	\$260.23
Battalion Chief-Line	\$163.26
Fire Captain	\$138.04
Fire Engineer	\$120.76
Firefighter	\$108.72
Fire Prevention Officer	\$110.68
Departmental Administrative Specialist	\$82.32
Fire Plans Examiner	\$114.08
Fire Division Chief	\$181.60
ECONOMIC & COMMUNITY DEVELOPMENT	
Director Of Economic And Community Development	\$206.61
Director Of The Office Of Long-Range Planning	\$157.47
Chief Building Official	\$157.47
City Engineer	\$142.66
Manager Of Planning Services	\$142.66
Manager Of Building Services	\$139.18
Associate Planner	\$114.08
Land Development Engineer	\$114.08
Fire Prevention Plans Examiner	\$114.08
Permit Services Supervisor	\$98.37
Assistant Planner	\$98.37
Building Inspector I	\$82.75
Building Inspector II	\$93.60
Environmental Services Specialist	\$91.35
Departmental Administrative Specialist	\$77.70
Planning/Building Technician	\$78.77
Office Assistant I	\$49.62
Office Assistant II	\$57.14
Code Enforcement Officer	\$80.57
Senior Office Assistant	\$61.23
Senior Planner	\$125.32
City Sureyor (2)	\$242.36
Plan Check Consultant (2)	\$203.02
PARKS AND RECREATION	
Director Of Parks And Recreation	\$260.50
0.16.	4440 = 4

Director Of Parks And Recreation \$260.50
Park Services Manager \$140.51

^{(1) -} Fully Burdened Hourly Rate includes median salary for the position, department average benefits, direct and indirect department overhead.

^{(2) -} Contracted position, not a City Employee.