ROCKLIN POLICE DEPARTMENT

2015 ANNAL REPORT

2015 Rocklin City Council

(L – R) Dave Butler, Scott Yuill, Diana Ruslin, George Magnuson, Greg Janda

Rocklin Police Department Message from the Chief



Ron Lawrence | Chief of Police ron.lawrence@rocklin.ca.us

On behalf of the men and women of the Rocklin Police Department, I am pleased to present this 2015 Annual Report. I could not be more honored to lead our professional police staff who continue to provide quality service with skill, empathy and care. The Rocklin community deserves to be very proud of their police employees who work together with our community to maintain Rocklin as a premiere city.

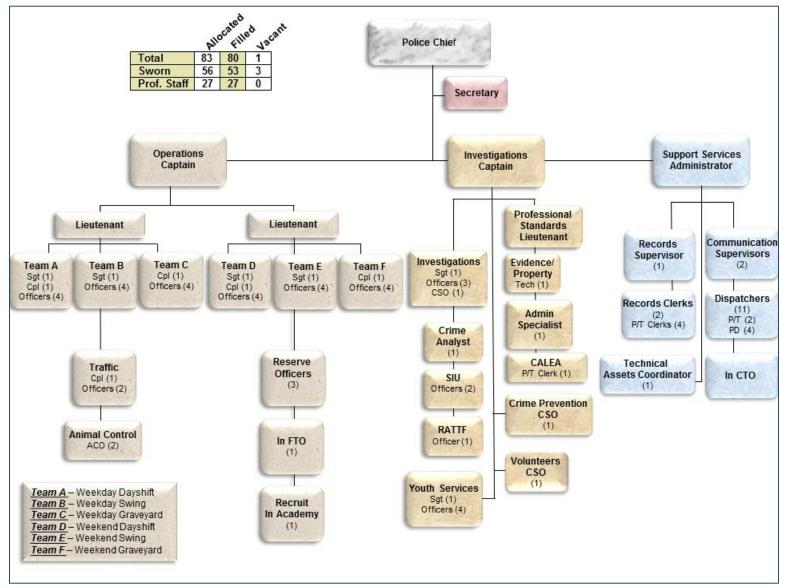
There was a slight increase in both property and violent crimes during 2015, which is likely attributed to local community growth as well as outside factors that had an effect on crime in Rocklin such as the 2011 *Prison Realignment*, and *Proposition 47* passed by voters in November of 2014. The California criminal justice system experienced a monumental overhaul by implementation of Prison Realignment and Proposition 47 in an effort to ease California prison populations by shifting inmates to county jails or releasing them to local community supervision, and reducing many property and drug crimes from felonies down to misdemeanors. Despite these challenges affecting crime, the City of Rocklin continues to be one of the safest cities in our region through the great work of our police personnel, and the involved citizens who work with us to keep Rocklin safe.

While this report highlights yearly statistical data about your police department, more important are the outstanding relationships we have with <u>you</u>, our community. The following page shows our **community outreach** programs your police department initiated to maintain positive partnerships. Working together with you, we make community policing a priority.

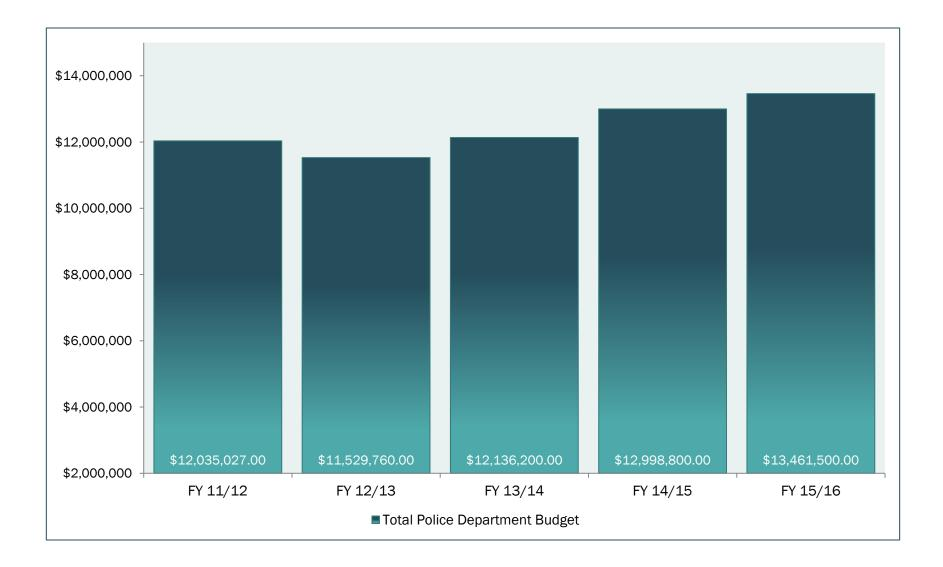




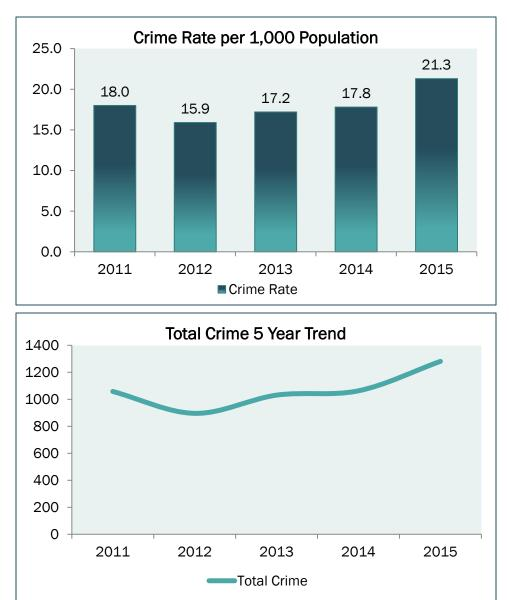










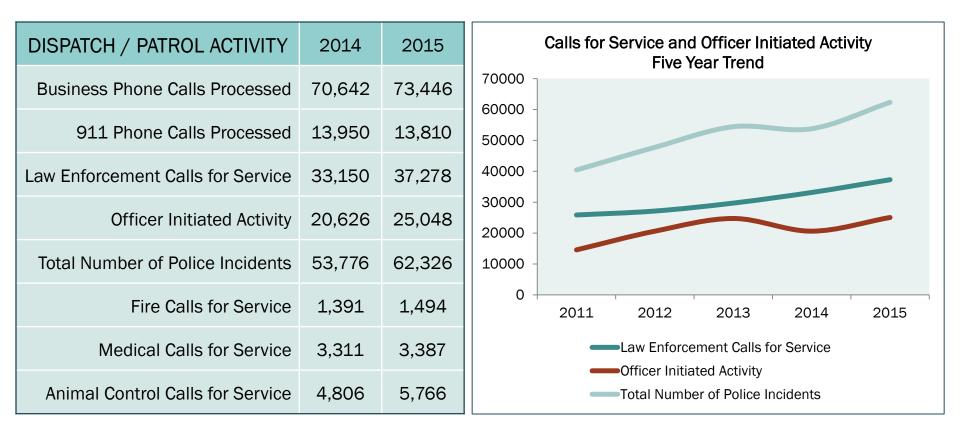


Rocklin's violent crime increased 35% and property crime increased 20%.

CRIME	2014	2015	% Change
Homicide	0	0	NC
Rape	10	24*	140%
Robbery	14	20	43%
Aggravated Assault	28	26	-7%
Burglary	170	166	-2%
Larceny	774	938	21%
Vehicle Theft	64	100	56%
Arson	3	7	133%

*Increases in rape are attributed to new reporting definitions required by the California Department of Justice. Actual number of rapes under the previously reported definition was 11 for 2015 (a 10% increase).

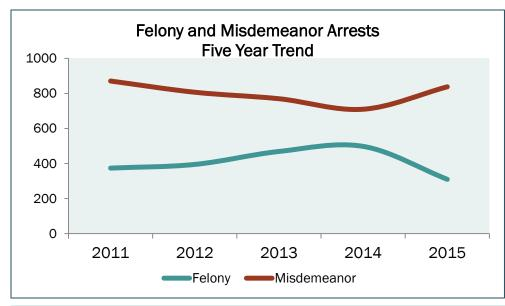




Law enforcement calls for service increased 12%, officer initiated activity increased 21% and total police incidents increased 16%.



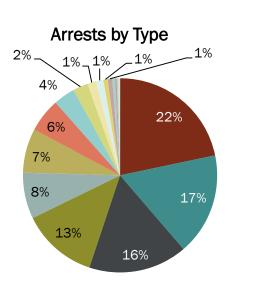
PATROL ACTIVITY	2014	2015
Felony Arrests	498	310
Misdemeanor Arrests	710	838
Citations Written	3,037	3,607
Case Files Initiated	4,254	4,652



Arrest totals have been impacted by the passing of Proposition 47 in November 2014, which reduced many felony crimes to misdemeanor.

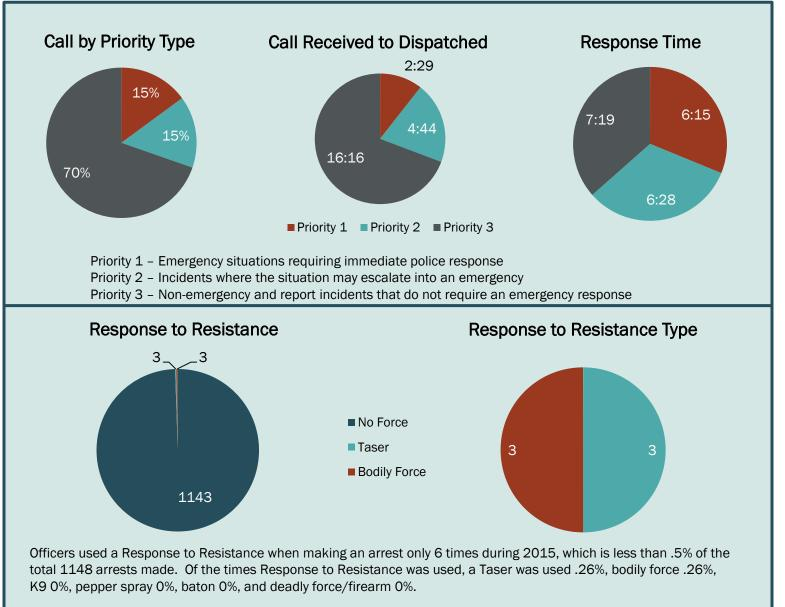
TRAFFIC COLLISIONS	2014	2015
Collision Reports	315	339
Hit & Run Reports	85	101

Overall, injury and non-injury collisions increased by 8%. Hit and run collisions increased by 19%.



Warrant Property Crime Narcotics DUI Disorderly Conduct Person Crime Traffic Violation Other Conspiracy Resist Arrest Forgery/Fraud Weapons Violation Stolen Property Parole/Probation Violation Rocklin Municipal Code Trespassing Vandalism







Professional Standards Complaints and Commendations

PROFESSIONAL STANDARDS

The Professional Standards Unit (PSU) is responsible for protecting the integrity and reputation of the police department. The PSU's duties range from managing the agency's accreditation process, to overseeing the complaint and commendation process of police personnel.

The Rocklin Police Department has been a nationally accredited agency for the past seven years. Accreditation is awarded by the Commission on Accreditation of Law Enforcement Agencies (CALEA). Rocklin PD participates in this voluntary process to pursue excellence, and to ensure the highest law enforcement standards are maintained.

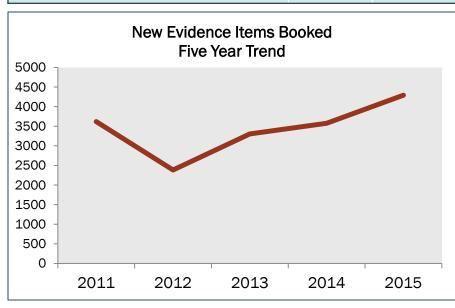
Ir

ACTIVITY	2015	DISPOSITION	2015
Internal Commendations	24	Complaints Unfounded	4
External commendations	10	Complaints Exonerated	1
External Recognition Awards	7	Complaints Not Sustained	0
Formal Citizen Complaints	10	Complaints Sustained	6
Informal Citizen Complaints	0	Complaints Pending*	4
nternal Affairs Investigations	6	Policy Inquiries	1
* Investigations that have not reached final disposition			

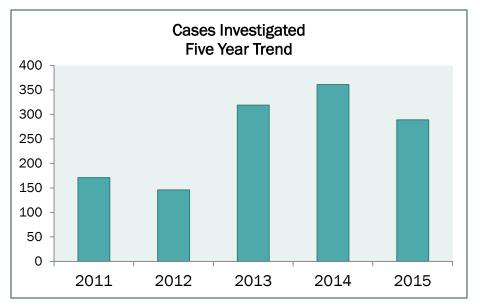
There are 509 local law enforcement agencies in California. Rocklin is one of only 19 accredited agencies in California and among only 5% in the nation.



CRIME LAB / PROPERTY	2014	2015
Crime Lab Cases Submitted	151	175
Evidence Items Processed by Lab	479	797
Latent Prints Analyzed	85	75
Latent Print Matches in AFIS	30	29
New Evidence Items Booked	3,576	4,292
Evidence Items Disposed	3,521	4,188



INVESTIGATIONS UNIT ACTIVITY	2014	2015
Cases Investigated	361	289
Special Victim (MDIC) Interviews	21	17
Sexual Assault Exams	6	6





SIERRA COLLEGE	2014	2015
Calls for Service	301	325
Officer Initiated Activity on Campus	399	912
Officer Initiated Activity off Campus	49	90
Total Call Activity	749	1327
Arrests	17	7
Traffic Collisions	29	30
Moving Citations	5	12
Parking Citations	1,950	1,270

ROCKLIN UNIFIED SCHOOL DISTRICT	2014	2015
Calls for Service	857	869
Officer Initiated Activity	1,137	1,418
Total Call Activity	1994	2287
Moving Citations	88	91
Arrests	37	46
Parking Citations	55	86
Truancy Incidents	59	59
Truancy Citations	9	8

YOUTH SERVICE PROGRAMS	2014	2015
Police Service Aids	10	6

JUVENILE DIVERSION	2014	2015
Diversion Cases Opened	3	12
Successful Completion	0	9

Officer initiated activity off campus encompasses the area immediately surrounding the college campus and is generally campus or student related.

83% of officer initiated activity at RUSD school sites is generated by school and security checks, performed by officers and volunteers, before, during, and after school hours.



RECORDS UNIT ACTIVITY	2014	2015
Case Files / Supplements / Citations Processed	9,523	10,919
Livescan / Fingerprint Applications Processed	1,121	459
Phone Calls / Front Counter Contacts	12,238	15,017
Public Records Act Requests	1,951	1,900
Subpoenas Processed	2,440	2,550
Registrants	177	176

On average, Records processes 59 documents a day and assists 59 citizens a day in person or on the phone.



VOLUNTEER ACTIVITY	2014	2015
Volunteer Personnel	120	98
Volunteer Service Hours	15,680	12,075
Value of Service Hours	\$413,011	\$324,455*
Vacation Checks Performed	498	1,307
School Checks Performed	372	670

* According to Independent Sector, which valued volunteer labor at \$27.87 per hour in California.


CRIME PREVENTION / COMMUNITY PROGRAMS	2014	2015
Child Safety Presentations	244	76
Children Fingerprinted by Child ID	781	652
Neighborhood Watch Groups	200	251
Home Security Inspections Performed	4	0
Drug Take Back	1,400lbs	850lbs
Buckle-Up Baby Installations	13	37

The Child ID program has helped fingerprint more than 10,000 children.



Rocklin Police Department Triennial Survey

The Police Department surveys residents every three years to gain opinions on the quality of police services, neighborhood concerns, and how the police can best serve community needs. The link to the 2015 survey was distributed to Rocklin Residents via the social media networking platform NextDoor. The Police Department received 599 completed surveys responses and overall, citizens reported feeling Rocklin is a safe place to live and it also revealed that citizens were happy with the quality of Rocklin Police services.



Effectiveness of Police Dealing with Crime

Citizens reported speeding in their neighborhoods, traffic violations and vehicle break-ins as their largest concerns. Homes being broken into, noise from loud parties, barking dogs and vehicles were also important issues to Rocklin residents.