ROCKLIN POLICE DEPARTMENT



Dave Butler
Scott Yuill
Diana Ruslin
George Magnuson
Greg Janda





Rocklin Police Department Message from the Chief

February 19, 2014, commemorated the 100-year anniversary of our first Rocklin police officer killed in the line of duty. In a story that remarkably resembles that of the 1881 shootout in Tombstone, Arizona, at the OK Corral with Marshal Wyatt Earp and his deputies against the notorious "Cowboys" outlaw gang, Rocklin's first officer killed in the line of duty has an equally dramatic history.

In early February, 1914, Rocklin City Marshal Sam Renaldi had issued a citation to a saloon owner on Railroad Avenue for saloon curfew violations and for leaving beer kegs blocking the sidewalk. The saloon owner would become enraged by this and swore to get revenge. On February 18, 1914, the saloon owner, who had been drinking all day, confronted Marshal Renaldi at a stable near Rocklin Road and Pacific. The saloon owner, drunk and armed with a pistol, began yelling at the Marshal but was detained by a deputy. The drunken saloon owner suddenly drew his pistol and shot the Marshal, who returned fire with his service revolver. Both men slumped to the ground with mortal bullet wounds and were transported to a Sacramento hospital the following day on February 19, 1914, where they both died from gunshot injuries. Both were later buried in the Rocklin Cemetery.

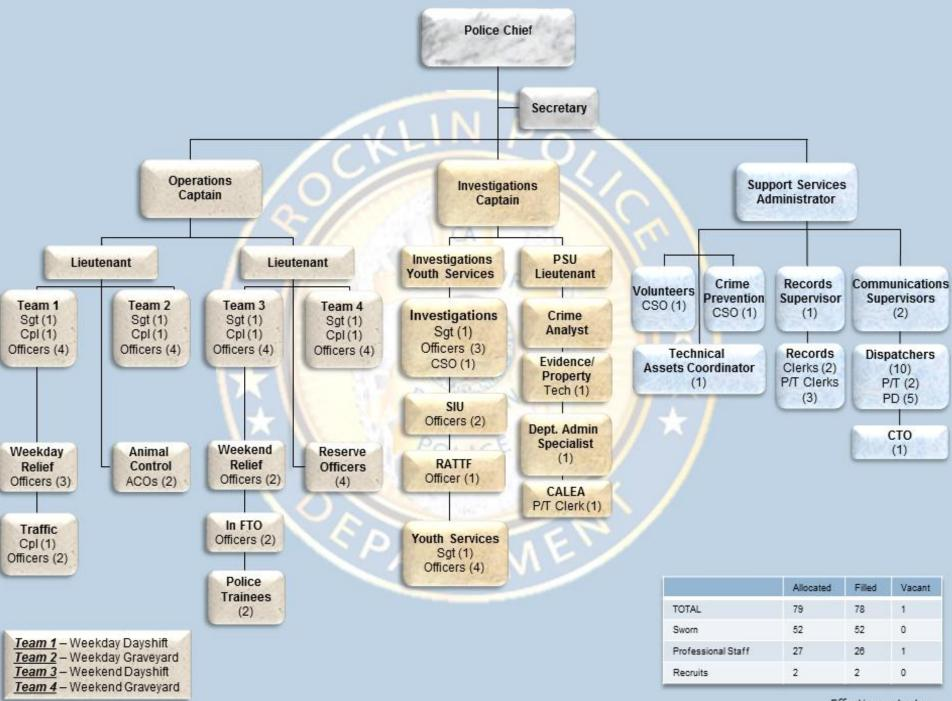
100 years later, at a large public ceremony on February 19, 2014, the Rocklin Police Department unveiled our Police Memorial located at the front of our facility, honoring both City Marshal Sam Renaldi, as well as our second police officer killed in the line of duty, Police Officer Matt Redding who died on October 9, 2005, after being struck by a DUI driver. Between February 19, 2014 and February 19, 2015, members of the Rocklin Police Department were authorized to purchase and wear a special-edition badge that replicated those worn by our early Rocklin City Marshals, in memory of Marshal Renaldi.

As the crime statistics in this report reveal, Rocklin continues to be a safe city with a very low crime rate, and I credit the hard working and dedicated Rocklin police professionals, as well as our diligent community partners for working together to maintain Rocklin as a wonderful place for all of us to live. The men and women of your police department are proud to serve, protect, and promote a safe community, having a proud tradition of community service since 1893.

On behalf of the men and women of the Rocklin Police Department, we dedicate this 2014 Annual Report to the memory of City Marshal Sam Renaldi, End of Watch February 19, 1914.

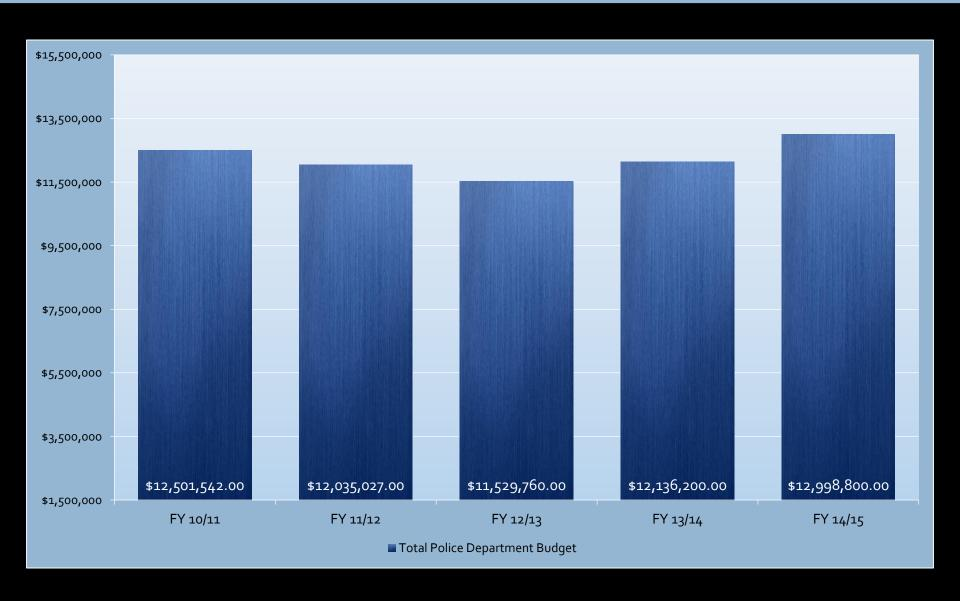






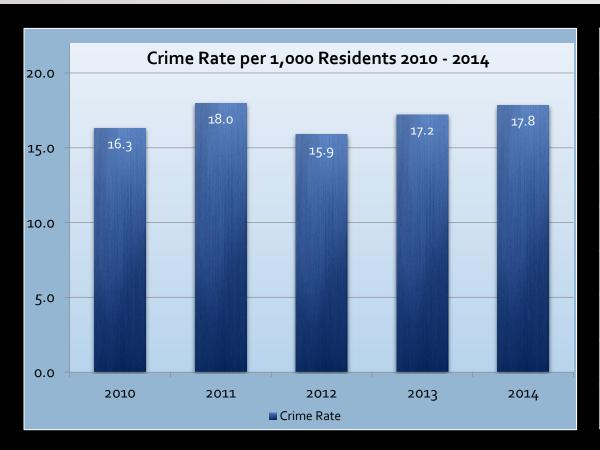
Effective 12/01/14

Fiscal Report Budget



Statistics Part 1 Crime Rate

Rocklin's violent crime decreased 24% and property crime increased 7%.



CRIME	2013	2014
Homicide	0	0
Rape	8	9
Robbery	18	14
Aggravated Assault	40	28
Burglary	190	180
Larceny	692	767
Vehicle Theft	62	64
Arson	6	3

Part 1 crime rates for previous years 2010-2013 were adjusted downward due to minor corrections. Each year had a slightly lower crime rate than previously reported.

Statistics Police Activity

On average, a citizen calls our dispatch center every 7 minutes.

DISPATCH / PATROL ACTIVITY	2013	2014
Business Phone Calls Processed	71,869	70,642
9-1-1 Phone Calls Processed	13,015	13,950
Law Enforcement Calls for Service	29,723	33,150
Officer Initiated Activity	24,774	20,626
Total Number of Police Incidents	54,497	53,776
Fire Calls for Service	1,119	1,391
Medical Calls for Service	3,031	3,311
Animal Control Calls for Service	3,786	4,806



Statistics Police Activity

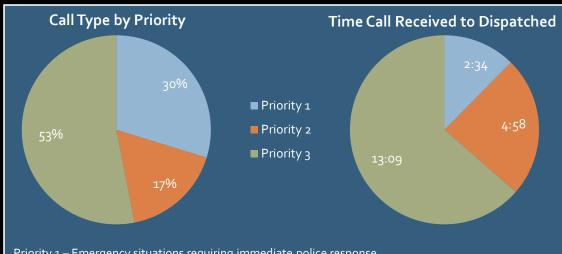
In 2014, 839 citations were issued for speeding and 486 citations were issued for cell phone violations.



PATROL ACTIVITY	2013	2014
Felony Arrests	472	498
Misdemeanor Arrests	778	710
Citations Written	2,639	3,037
Case Files Initiated	4,552	4,254
TRAFFIC ACCIDENTS	2013	2014
Accident Reports	332	315
Hit & Run Reports	87	85

Overall, traffic accidents decreased 5%.

Statistics Police Activity



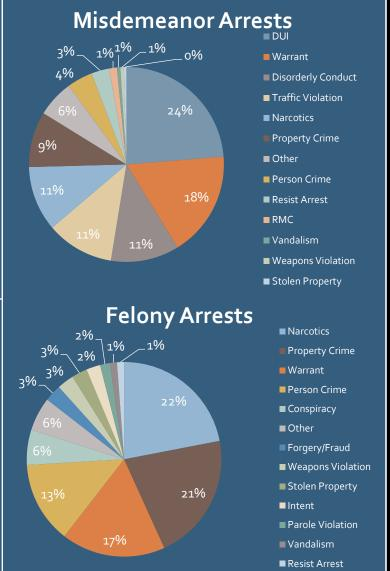


Priority 2 – Incidents where the situation may escalate into an emergency

Priority 3 – Non-emergency and report incidents that do not require an emergency response



Officers used a Response to Resistance when making an arrest only 9 times during 2014, which is less than 1% of the total 1208 arrests made. Of the times Response to Resistance was used, a Taser was used .17%, Kg .08%, bodily force .50%, pepper spray 0%, baton 0%, and deadly force/firearm 0%



Statistics Police Activity

The Rocklin Community Animal Shelter is a private / public partnership with the City to provide animal sheltering services.



ANIMAL SHELTER 2013		2014
Officer Pick-Up	207	148
Good Samaritan Drop Off	228	348
Owner Surrender	126	185
Transferred to Rescue	171	32
Redeemed by Owner	98	141
Euthanized	46	25
Animal Licenses	2,124	2,027



Professional Standards

Complaints & Commendations

There are 509 local law enforcement agencies in California. Rocklin is one of only 15 accredited agencies in California and among only 5% in the entire nation.

reached disposition

PROFESSIONAL STANDARDS

The Professional Standards Unit (PSU) is responsible for protecting the integrity and reputation of the police department. The PSU's duties range from managing the agency's accreditation process, to overseeing the complaint and commendation process of police personnel.

The Rocklin Police Department has been a nationally accredited agency for the past seven years. Accreditation is awarded by the Commission on Accreditation of Law Enforcement Agencies (CALEA). Rocklin PD participates in this voluntary process to pursue excellence, and to ensure the highest law enforcement standards are maintained.

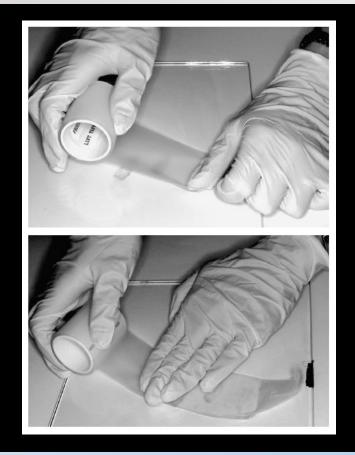
ACTIVITY	2014	DISPOSITION	2014
Internal Commendations	5	Complaints Unfounded	4
External Commendations	10	Complaints Exonerated	5
Achievement Awards	11	Complaints Not Sustained	2
External Recognition Awards	7	Complaints Sustained	4
Formal Citizen Complaints	12	Complaints Pending*	3
Informal Citizen Complaints	2	Policy Inquiries	1
Internal Affairs Investigations	6	* Currently under investigation and have not	

12 formal complaints represent .022% of the total number of police incidents for 2014. That equates to 1 complaint for every 4,481 calls.

Statistics Investigations Unit

In 2014, Investigations case load increased 13%.

INVESTIGATIONS UNIT ACTIVITY	2013	2014
Cases Investigated	319	361
Special Victim (MDIC) Interviews	19	21
Sexual Assault Exams	2	6
CRIME LAB / PROPERTY	2013	2014
Crime Lab Cases Submitted	183	151
Evidence Items Processed by Lab	578	479
Latent Prints Analyzed	76	85
Latent Print Matches in AFIS	23	30
New Evidence Items Booked	3,304	3,576
Evidence Items Disposed	3,307	3,521



Statistics Youth Services Unit



SIERRA COLLEGE	2013	2014
Calls for Service	880	700
Officer Initiated Activity on Campus	633	399
Officer Initiated Activity Off Campus	145	49
Arrests	13	17
Traffic Collisions	21	29
Moving Citations	27	5
Parking Citations	2,146	1,950
YOUTH SERVICES PROGRAMS	2013	2014
Police Services Aids	9	10

Officer initiated activity off campus encompasses the area immediately surrounding the college campus and is generally campus or student related.

Youth Services Unit

80% of Officer Initiated Activity is generated by school and security checks, performed by officers and volunteers, before, during, and after school hours.

ROCKLIN UNIFIED SCHOOL DISTRICT	2013	2014
Calls for Service	2194	1994
Officer Initiated Activity	1210	1137
Moving Citations	147	88
Arrests	62	37
Parking Citations	45	55
Truancy Incidents	59	59
Truancy Arrests	6	9
JUVENILE DIVERSION	2013	2014
Diversion Cases Opened	4	3*
Successful Completion	3	0



^{*} Unknown disposition on cases submitted for diversion through Placer County Probation

Statistics Records Activity

Records staff processes more than 67 documents a day on average.



RECORDS UNIT ACTIVITY	2013	2014
Case Files / Supplements / Citations Processed	13,612	13,064
Livescan and Fingerprint Applications Processed	1,601	1,121
Phone Calls / Front Counter Contacts	12,532	12,238
Public Records Act Requests	2,518	1,951
Subpoenas Processed	2,258	2,440
Registrants	139	177

On average, Records helps a citizen at the front counter or on the phone every 10 minutes.

Statistics Volunteer Activity

During 2014, the volunteer and crime prevention programs were reorganized to utilize department personnel and branch directors more efficiently.

VOLUNTEER ACTIVITY	2013	2014
Volunteer Personnel	126	120
Volunteer Service Hours	15,926	15,680
Value of Service Hours	\$394,169	\$413,011*
Vacation Checks Performed	555	498
School Checks Performed	86	372
CRIME PREVENTION & COMMUNITY PROGRAMS	2013	2014
Child Safety Presentations	298	244
Children Fingerprinted by Child ID	733	781
Neighborhood Watch Groups	186	200
Home Security Inspections Performed	13	4
Drug Take Back	983 lbs	1,400 lbs
Buckle-Up Baby Installations	43	13



^{*}According to Independent Sector, which valued volunteer labor at \$26.34 in California.

Rocklin Police Department In Memoriam





Sam Renaldi 1888 - 1914

Rocklin Police Department Annual Report 2014 Prepared by S. Baird, Crime Analyst